# ARIZONA HISTORICAL SOCIETY TOTAL AHS OVERALL - ALL FUNDS

FY20 -	FY25	BUD	GET
--------	------	-----	-----

FUNCTION - TOTAL			F120 - F125 BOI				
TOTAL AHS OVERALL							
REVENUE	FY 2020 ACTUAL	FY 2021 ACTUAL	FY 2022 ACTUAL	FY 2023 ACTUAL	FY 2024 PLANNED	FY 2025 PROPOSED	Budget Notes
GRANTS - FEDERAL, STATE	26,500	47,420	712,335	31,118	125,000	125,000	
GRANTS - PRIVATE	64,400	16,750	13,500	26,000	25,000	25,000	
ADMISSIONS & ENTRY FEE	179,979	24,972	88,933	91,807	100,000	125,000	
PUBLICATION/REPRODUCTION REV	34,406	54,526	84,322	85,081	85,000	86,139	
SALES REVENUE	65,128	20,603	31,569	27,764	35,000	50,000	
PROGRAM REVENUE	60,466	75,202	76,872	77,368	115,000	175,000	
SALE OF CAPITAL ASSETS				95,624			
DONATIONS - UNRESTRICTED	154,712	1,748,110	81,638	214,555	200,000	200,000	
DONATIONS - RESTRICTED	63,664	25,325	2,950	5,964	50,000	50,000	
DONATIONS W/MEMBERSHIP DUES	47,030	52,260	57,811	47,880	50,000	50,979	
INTEREST EARNINGS	25,548	3,915	10,886	162,904	140,777	140,777	
RENTAL INCOME	357,827	172,286	293,426	254,780	350,000	350,000	
MEMBERSHIP DUES REVENUE	73,435	69,500	68,635	63,070	65,000	65,120	
MISCELLANEOUS REVENUE	2,673	25,572	1,484	3,606	3,500	3,279	
APPROPRIATED REVENUE	2 107 700	2 105 600	2 906 000	2 214 700	2 214 700	4 662 020	Appropriated funds increase of \$1,449,220 needed to reach
	3,107,700	3,195,600	2,906,000	3,214,700	3,214,700	4,663,920	budget-neutral status.
TRANSFER IN	39,703	2,222,821	13,229	5	-	-	
TOTAL REVENUE	4,303,171	7,754,862	4,443,590	4,402,226	4,558,977	6,110,214	

# ARIZONA HISTORICAL SOCIETY TOTAL AHS OVERALL - ALL FUNDS

			FY20 - FY25 BU	DGET			
FUNCTION - TOTAL							
TOTAL AHS OVERALL							
EXPENSES	FY 2020 ACTUAL	FY 2021 ACTUAL	FY 2022 ACTUAL	FY 2023 ACTUAL	FY 2024 PLANNED	FY 2025 PROPOSED	Budget Notes
SALARIES	1,766,438	1,751,932	1,679,573	1,757,738	2,342,371	2,774,096	Increases based on equity with other state agencies for comparable positions (grade, title, and duties); 5 new positions created.
EMPLOYER RELATED EXPENSE - ERE	1,700,438	1,731,932	1,079,373	1,737,738	2,342,371	2,774,030	
EWPLOTER RELATED EXPENSE - ERE	727,646	752,498	671,498	723,140	1,010,030	1,196,190	Proportionate increase based on average ERE of 43.12%
TEMP LABOR	98,505	191	4,508	7,561	15,000	15,000	
PROFESSIONAL & OUTSIDE SERVICES	100,578	120,459	167,583	71,291	90,000	90,000	
AID TO HISTORICAL SOCIETIES	41,728	45,592	44,700	44,128	45,378	45,378	
TRAVEL IN-STATE	29,889	7,735	17,923	27,430	25,000	25,000	
TRAVEL OUT-STATE	5,448	-	310	4,407	4,000	4,000	
INSURANCE	448,600	448,600	237,600	237,600	300,000	300,000	
INFORMATION TECHNOLOGY SERVICE	94,203	89,657	111,439	172,768	190,000	205,000	Increase to FY23's projected EOY to account for projected annual rate increases
	252.007	272.400	400.070	222 222	205.000	440.775	Increase to FY24's projected EOY to account for projected annual rate increases (average
UTILITIES	362,987	373,430	400,358	322,399	395,000	•	4.5%)
RENTAL EXPENDITURES	17,741	9,140	16,127	21,296	27,134	27,134	Improposa to EV22le projects d
							Increase to FY23's projected EOY, based on a recognized pattern of emergency repairs due to deferred maintenance;
REPAIR/MAINTENANCE	270,931	194,513	283,060	285,201	250,000	650,000	see FY25 CIP submission.
OPERATING SUPPLIES	83,189	56,700	47,121	77,210	70,000	100,000	
RESALE SUPPLIES	40,678	1,830	6,351	16,787	35,000	35,000	

CONF, EDUCATION & TRAINING REG	8,425	10,104	1,476	10,391	10,000	10,000
ADVERTISING	22,081	2,124	5,084	4,650	25,000	50,000
PRINTING & PHOTOGRAPHY	47,559	34,058	52,181	60,399	80,000	80,000
POSTAGE & DELIVERY SERVICES	17,541	21,417	21,914	28,457	37,000	37,000
AWARDS	2,778	6,418	3,939	2,005	3,000	4,000
ENTERTAINMENT & PROMOTION ITEM	5,685	-	900	900	2,820	5,000
DUES/MEMBERSHIP	11,925	13,383	11,882	8,748	9,924	10,000
BOOK-SUBSCRIPTION-PUBLICATION	8,704	7,505	6,878	12,620	10,000	10,000
OTHER MISCELLANEOUS OPERATING	12,019	3,289	14,655	2,205	4,641	4,641
CAPITAL OUTLAY - OVER \$5,000	-	-	-	-	-	-
NON-CAPITAL EQUIP < \$5,000	10,062	2,741	13,355	21,119	20,000	20,000
TRANSFER OUT	39,607	1,722,758	13,208	-	-	-
OPERATIONAL RESERVE				-	-	-
TOTAL EXPENDITURES	4,274,948	5,676,074	3,833,623	3,920,449	5,001,298	6,110,214
EOY NET BUDGET	28,223	2,078,787	609,967	481,776	(442,322)	0
BUDGET RESOLUTION  Appropriated funds increase of \$1,449,220 needed to reach budget-neutral status						t-neutral status.



The Honorable Katie Hobbs Governor of Arizona 1700 West Washington Street Phoenix, Arizona 85007

September 1, 2023

Dear Governor Hobbs,

On behalf of its Board of Directors, the Arizona Historical Society (AHS) is pleased to submit its Fiscal Year (FY) 2025 Budget Request for your consideration.

In accordance with Arizona Revised Statutes Title 35, Article 2, Section 113:

The administrative head of each budget unit, not later than September 1 of each year or at a later date not to exceed thirty days after September 1 if approved by the director of the governor's office of strategic planning and budgeting, shall submit to the governor, with two copies, estimates of the financial requirements and of receipts, including appropriated and non-appropriated monies in no less detail than the state general fund, of the budget unit for the next fiscal year. The estimates shall include a detailed estimate of the cost to the budget unit in the next fiscal year attributable to a county's, city's or town's establishment of a minimum wage if that minimum wage exceeds the minimum wage established by this state pursuant to section 23-363. The estimates shall be on the forms and in the manner prescribed by the governor with explanatory data that may be required, together with additional information the head of the budget unit desires to submit. The estimates submitted shall bear the approval of the administrative head of the budget unit.

Supporting documentation to this submission includes a budget narrative and justification; a historic review of agency budgets FY20 - FY25; a staff organization chart; and FY24 and FY25 staff budgets. On July 28, 2023, the AHS State Board approved and published a FY24 Interim Update to its FY21 - FY26 Strategic Plan; this document, in accompaniment with pertinent documents citing agency-wide financial reforms; demonstrated cost-efficiencies; and enterprise-fund development efforts since 2013, is also provided in support of this FY25 Budget Request.



The **Mission** of AHS is to connect people through the power of Arizona's history. Its **Vision** is to be the driving force strengthening Arizona's communities by promoting history through leadership, partnership, and scholarship.<sup>1</sup>

Arizona is especially rich in its history. This history extends from the earliest histories of indigenous cultures represented across thousands of years, to the impact and influence of Spanish and Mexican exploration and colonization, to the American expansion and the rugged individuals who trapped, homesteaded, and settled the west, to recent development and urbanization. It is a history of many people, adversity, adaptability, and perseverance. It's in these histories that modern audiences find inspiration and define their shared surroundings. It is a history that, without a coordinated effort for acquisition and preservation, is at perpetual risk of being irreparably lost.

In fulfillment of its statutory directives,<sup>2</sup> the Arizona Historical Society operates multiple museums and public research facilities, provides archival and educational services, and manages and stewards historic sites, collections, and archives from Arizona's public history that are held in trust for the people of the State. Together the AHS staff and its governing Board discharge their responsibilities for meeting the agency's mission.

#### To Collect

- The Arizona Historical Society's curated materials are in excess of **85,000** 3D artifacts and **1.2** million 2D records. Together, these encompass **47,000** square feet in dedicated storage for stewarded objects and records.<sup>3</sup>
- The scope of AHS' collections varies from Geronimo's rifle to Barry Goldwater's HAM radio desk to a complete Baldwin #12 Locomotive.
- Its archives include historic photographs, maps, personal journals and letters, original film reels, original architectural renderings of iconic buildings, and oral histories from the state's "historymakers" (e.g. Marshall Trimble, Barry Goldwater, Karl and Stevie Eller, Navajo Code Talkers Merril Sandoval and Joe Kellwood, and Governors Bruce Babbitt and Raúl Castro).

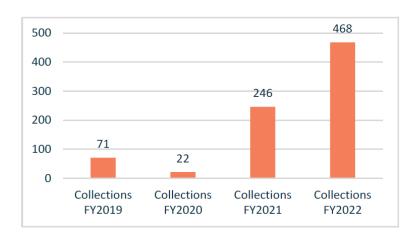
<sup>&</sup>lt;sup>1</sup> https://arizonahistoricalsociety.org/ahs-history/

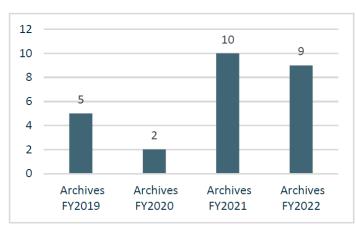
<sup>&</sup>lt;sup>2</sup> A.R.S § 41-821 and A.R.S. § 41-823

<sup>&</sup>lt;sup>3</sup> AHC Tempe: 13,815 square feet. AHM Tucson: 31,145 square feet. Pioneer Flagstaff: 1,339 square feet. Yuma: 1,200 square feet.



# **Total in New Collections and Archives Acquisitions**





#### To Preserve

- The agency stewards 11 historic buildings across 5 counties in Flagstaff, Strawberry, Tucson, Douglas, and Yuma. Several are on the State or National Register of Historic Places. These include Pioneer Museum (formerly the Coconino County Hospital 1908), Strawberry Schoolhouse (1885), Charles O. Brown House (late 1840s), Douglas Williams House (1909), and Sanguinetti House Museum & Gardens (1870).
- AHS provides direct financial support through grants, professional services and guidance, and promotional recognition to other, qualifying historical societies and museums across the state.<sup>4</sup> The Society's work goes beyond its own offices and storage to support all local efforts to best document and preserve important Arizona history. This reach extends to organizations in every county, in every corner of the state.<sup>5</sup>

<sup>4</sup> https://arizonahistoricalsociety.org/visit/ahs-certified-historical-institutions/

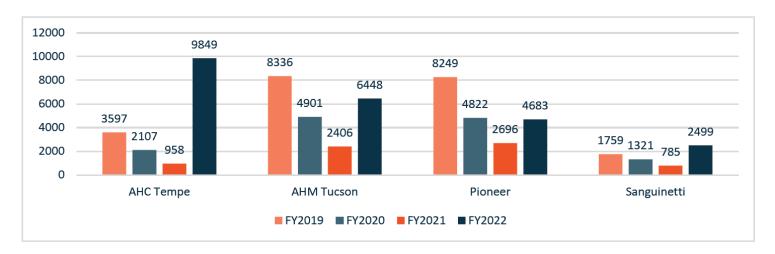
https://arizonahistoricalsociety.org/visit/ahs-certified-historical-institutions/region/



#### To Promote

- The Arizona Historical Society operates four museums statewide: Arizona History Museum (AHM) in Tucson (headquarters), Arizona Heritage Center (AHC) in Tempe, Pioneer Museum in Flagstaff, and Sanguinetti House Museum & Gardens (SHM) in Yuma.
  - The four museums are distributed across the state and provide regional foci, helping to define community identity.
  - The scope of all four museums defines the public's education on the State's identity from Territorial Days to the present.
  - Visitation in 2023 exceeded pre-pandemic numbers with over 34,000 visitors statewide.

## **Visitation**



- AHS' Education services provide supporting materials for Arizona schools and teachers.
  - This includes traditional, on-site field trips and traveling, in-classroom lessons that align with Arizona College and Career Ready Standards.
  - With current restrictions in the time afforded to teach history in the Arizona classroom, AHS is a valuable resource to ensure that the history of Arizona is not excluded from the education of students state-wide.



- AHS operates the annual National History Day contest, which inspires teachers and students alike and provides exciting competitions transforming history education and instruction.<sup>6</sup>
  - In 2023, NHDAZ saw 47 students advance to the National Competition in Washington D.C., with 6 Arizona students chosen to showcase their projects online, at Smithsonian Museums, and the White House.
- The *Journal of Arizona History* is now in its 64th year of continuous publication. Its reach in 2023 was **5,200** through printed media and **7,500** unique online readers and downloads.
- Between 2021 and 2023, AHS boasted 84 public programs and 14 new exhibits.
- In 2023, AHS library and archives supported **3,174** research requests and served **998** researchers in-person in the reading rooms in Tucson and Tempe.
  - AHS provides annual Research Grants to support visiting scholars making use of AHS' on-site collections and archives to research and promote Arizona's history.

To most effectively and efficiently pursue and fulfill its Statutory objectives and purposes, the Arizona Historical Society follows a 5-year Strategic Plan. An Interim Update to its FY21-26 Strategic Plan was recently reviewed and approved by the AHS State Board on Friday, July 28, 2023.8 These goals, as well as the related strategies and objectives, are the drivers for everything that the Society does.

AHS has successfully maintained positive or neutral budgets since FY20. This was first accomplished through audits of internal operations and expenses as well as new development efforts such as the hiring of a Grants Coordinator and Development Coordinator. As a responsive and responsible agency of the State of Arizona, AHS continues to pursue all available avenues to support its core operations and has a successful record of accomplishment.

Looking ahead to Fiscal Year 2025, AHS continues to face a number of unique challenges.

- Slow recovery or outright shift in previously-stable revenue streams (e.g. admissions, program sales).
- Limited storage capacity for new collections and archives acquisition.

<sup>6</sup> https://arizonahistoricalsociety.org/education/national-history-day-arizona/ http://www.nhdaz.org

<sup>&</sup>lt;sup>7</sup> Including seminars; lectures; discussions and workshops for students, educators, professionals, local history museums, and the general public; and national and state-themed holiday celebrations.

<sup>8</sup> https://arizonahistoricalsociety.org/strategic-plan-annual-report-budget/



- Outdated or broken museum exhibits (30+ years old) with no funding for major improvements.
- Continued policies of deferred maintenance from limited funding for facilities care. The FY24 budget allocates \$250,000 toward "Repair/Maintenance" this equates to:
  - o \$19,230 per site
  - Across 13 buildings and outbuildings
  - With known repair costs in excess of \$750,000 at multiple sites
- Non-competitive salaries limiting staff recruitment and retention.
  - On average, staff positions requiring advanced education, certification, or experience are \$5,000 to \$10,000 below in-state equivalents, including among other State agencies.

These challenges – both in their immediacy of need and proposed resolution – are described in the attached "Budget Narrative & Justifications" for your consideration.

As an agency of the State of Arizona, AHS has demonstrated its ability for sound fiscal management. Where a savings or new source of revenue exists, the agency pursues it. However, <u>continuing</u> <u>discrepancies between these above-stated operational needs and the availability of appropriated or known enterprise funding mechanisms continue to limit the Society's long-term fulfillment of its statutory obligations.</u>

The budget that has been provided as Appendix 1 represents the true operational costs for an agency befitting the geographic coverage, facilities care obligations, and breadth of material collections and archives currently held by AHS.

Thank you for your support, and for the continued opportunity to serve the people of Arizona and their legacy.

Sincerely,

Dr. David J. Breeckner

David Breeckner

**Executive Director** 



## **State of Arizona Budget Request**

State Agency

**Arizona Historical Society** 

A.R.S. Citation: A.R.S. § 41-821(A)

#### **Governor Hobbs:**

This and the accompanying budget schedules, statements and explanatory information constitute the operating budget request for this agency for Fiscal Year 2025.

To the best of my knowledge all statements and explanations contained in the estimates submitted are true and correct.

Agency Head: Dr. David Breeckner

Title: Executive Director

David Breeckner 9/1/2023

(signature)

Phone: 4803875366

Prepared by: Rebekah Tabah-Percival

Email Address: rtabah@azhs.gov Date Prepared: September 1, 2023

Appropriated Funds	FY 2024 Expenditure Plan	FY 2025 Funding Issue	FY 2025 Total Request
Total Amount Requested:	3,045.8	1,449.2	4,495.0
General Fund	3,045.8	-	3,045.8
Federal Grants Fund	-	-	-
Donations Fund	-	-	-
Historical Society Preservation/ Restoration Fund	-	-	-
Permanent AZ Historical Society Revolving Fund	-	1,449.2	1,449.2
Non-Appropriated Funds	FY 2024 Expenditure Plan	FY 2025 Funding Issue	FY 2025 Total Request
Total Amount Planned:	1,518.2	-	1,518.2
Federal Grants Fund	30.0	-	30.0
Donations Fund	1,488.2	-	1,488.2
Permanent AZ Historical Society Revolving Fund	-	-	-

4.564.0

1.449.2

6.013.2

Arizona Historical Society Total:

#### **Revenue Schedule**

Agency:		Arizona Historical Society	
			-
Fund:	HI2000	Federal Grants Fund	

AFIS Code	Category of Receipt and Description	FY 2023 Actuals	FY 2024 Estimate	FY 2025 Request
4231	State, Local, & Tribal Government Grants – Operating	31.1	125.0	125.0
	Federal Grants Fund Total:	31.1	125.0	125.0

#### **Forecast Methodology**

AHS reviewed the availability of Federal grants across the preceding FY23 cycle, identifying those recurring grants for which the agency would be a considered and qualified applicant. AHS has refined previous grant applications to strengthen its submissions, and employs a Grants Coordinator who provided invaluable feedback on establishing funding projections.

|--|

AFIS Code	Category of Receipt and Description	FY 2023 Actuals	FY 2024 Estimate	FY 2025 Request
4339	Other Fees & Charges for Services	68.3		
4372	Publications & Reproductions	22.3	-	-
4379	Other Charges for Goods	1.6	-	-
4381	Sale of Capital Assets	95.6	-	-
4449	Other Fees	63.1	65.0	65.1
4611	Unrestricted Donations	247.2	200.0	200.0
4612	Restricted Donations	6.0	50.0	50.0
4616	Private Grants	26.0	25.0	25.0
4631	Treasurer's Interest Income	134.5	140.8	140.8
4699	Miscellaneous Receipts	3.6	3.5	3.3
4901	Operating Transfers In	0.0	-	-
	Donations Fu	nd Total: 668.2	484.3	484.2

#### **Forecast Methodology**

The proposed growth to revenue in donation-based categories was determined by a trend analysis of the pre-pandemic FY19 budget, mid-pandemic budgets of FY20-21, and the post-pandemic recovery budgets of FY22 and FY23. These, together with industry reports from the American Alliance of Museums, informed AHS' projections for growth in the coming years.

#### **Revenue Schedule**

Agency:		Arizona Historical Society
Fund:	HI2026	Non Expendable Trust Fund

AFIS Code	Category of Receipt and Description	FY 2023 Actuals	FY 2024 Estimate	FY 2025 Request
4631	Treasurer's Interest Income	5.8	-	-
	Non Expendable Trust Fund Total:	5.8	-	-

#### **Forecast Methodology**

This fund manages all monies currently in transfer or owed for monthly credit card transactions. This is a required fund and has not been touched.

#### Fund: HI2125 Historical Society Preservation/Restoration Fund

AFIS Code	Category of Receipt and Description	FY 2023 Actuals	FY 2024 Estimate	FY 2025 Request
4339	Other Fees & Charges for Services	4.2	-	-
4372	Publications & Reproductions	25.9	-	-
4611	Unrestricted Donations	13.7	-	-
	Historical Society Preservation/Restoration Fund Total:	43.8	-	-

#### **Forecast Methodology**

This is a restricted fund that supports the archival efforts of AHS Library & Archives. It operates off the capital of a one-time donation. AHS does not have plans to develop this fund in FY25 to support its revenue generation.

## **Revenue Schedule**

Agency:		Arizona Historical Society	
Fund:	HI2900	Permanent AZ Historical Society Revolving Fund	

AFIS Code	Category of Receipt and Description	FY 2023 Actuals	FY 2024 Estimate	FY 2025 Request
4320	Admission & Entry Fees	91.8	-	-
4339	Other Fees & Charges for Services	4.8	115.0	175.0
4372	Publications & Reproductions	36.9	85.0	86.1
4379	Other Charges for Goods	26.1	35.0	50.0
4611	Unrestricted Donations	1.5	-	-
4631	Treasurer's Interest Income	22.7	-	-
4632	Rental Income	254.8		-
	Permanent AZ Historical Society Revolving Fund Total:	438.6	235.0	311.1

#### **Forecast Methodology**

The proposed growth to revenue in the sales and services-based categories was determined by a trend analysis of the pre-pandemic FY19 budget, mid-pandemic budgets of FY20-21, and the post-pandemic recovery budgets of FY22 and FY23. These, together with industry reports from the American Alliance of Museums, informed AHS' projections for growth in the coming years.

Agency: Arizona Historical Society

Fund: HI2000 Federal Grants Fund

Revenue from federal grants to be used as specified in the grant.

Cash Flow Summary	FY 2023 Actuals	FY 2024 Estimate	FY 2025 Request
Beginning Balance	31.0	19.3	114.3
Revenue (from Revenue Schedule)	31.1	125.0	125.0
Total Available	62.1	144.3	239.3
Total Appropriated Disbursements	20.9	-	-
Total Non-Appropriated Disbursements	21.9	30.0	30.0
Balance Forward to Next Year	19.3	114.3	209.3

Explanation for Negative Ending Balance(s): Arizona Historical Society

Expenditure Categories	FY 2023 Actuals	FY 2024 Estimate	FY 2025 Request
Personal Services	-	-	-
Employee Related Expenditures	8.3	-	-
Professional & Outside Services	3.1	-	-
Travel In-State	-	-	-
Travel Out-Of-State	-	-	-
Food	-	-	-
Aid To Organizations & Individuals	-	-	-
Other Operating Expenditures	23.7	-	-
Equipment	-	-	-
Capital Outlay	-	-	-
Capital Equipment	-	-	-
Non-Capital Equipment	3.0	-	-
Debt Service	-	-	-
Cost Allocation & Indirect Costs	-	-	-
Transfers-Out	-	-	-
Appropriated Expenditure Sub-Total:	38.1	-	-
Non-Lapsing Authority from Prior Years (no entry for BY)	-	-	-
Administrative Adjustments (no entry for BY)	(17.2)	-	-
Capital Projects (Land, Bldgs, Improv)	-	-	-
Appropriated 27th Pay Roll	-	-	-
Legislative Fund Transfers	-	-	-
IT Project Transfers	-	-	-
Residual Equity Transfer	-	-	-

Agency:	:	Arizona Historical Society			
und:	HI2000	Federal Grants Fund			
Tran	nsfer Due to F	und Balance Cap	-	-	-
Prio	r Committed o	or Obligated Expenditures (no entry for AY)	-	-	-
Non	-Appropriated	l 27th Pay Roll	-	-	-
Appropri	ated Expend	iture Total:	20.9	-	-
Appropri	ated FTE		-	-	-
Non	ı-Appropria	ted Expenditure			
Expe	enditure Cate	egories	FY 2023 Actuals	FY 2024 Estimate	FY 2025 Request
Pers	sonal Services	S	21.9	-	-
Emp	oloyee Relate	d Expenditures	-	-	-
Prof	essional & Oเ	utside Services	-	-	-
Trav	el In-State		-	-	-
Trav	el Out-Of-Sta	ate	-	-	-
Food	d		-	-	-
Aid <sup>-</sup>	To Organizati	ons & Individuals	-	-	-
Othe	er Operating E	Expenditures	-	30.0	30.0
Equi	ipment		-	-	-
Сар	ital Outlay		-	-	-
Сар	ital Equipmen	nt	-	-	-
Non	-Capital Equip	oment	-	-	-
Deb	t Service		-	-	-
Cos	t Allocation &	Indirect Costs	-	-	-
Tran	nsfers-Out		-	-	-
		Non-Appropriated Expenditure Sub-Total:	21.9	30.0	30.0
Non	-Lapsing Auth	nority from Prior Years (no entry for BY)	-	-	
Adm	ninistrative Ad	justments (no entry for BY)	-	-	
Сар	ital Projects (l	Land, Bldgs, Improv)	-	-	
Аррі	ropriated 27th	n Pay Roll	-	-	
Legi	islative Fund <sup>-</sup>	Transfers	-	-	
IT P	roject Transfe	ers	-	-	
Resi	idual Equity T	ransfer	-	-	
Tran	nsfer Due to F	und Balance Cap	-	-	
Prio	r Committed o	or Obligated Expenditures (no entry for AY)	-	-	
Non	-Appropriated	l 27th Pay Roll	-	-	
lon-App	ropriated Ex	penditure Total:	21.9	30.0	30.
lon-App	ropriated FT	E	1.0	-	

Agency: Arizona Historical Society

Fund: HI2025 Donations Fund

Statewide donations are received from membership dues, private donations and grants, donation box revenue, education tours and special program events. Statewide donations cover operating expenses, cost of printing the Journal of Arizona History four times per year, salary & ERE of staff not paid through appropriated dollars or earned income, programming expenses, exhibit production costs, repairs and travel cost.

Cash Flow Summary	FY 2023 Actuals	FY 2024 Estimate	FY 2025 Request
Beginning Balance	3,301.4	3,572.9	2,569.0
Revenue (from Revenue Schedule)	668.2	484.3	484.2
Total Available	3,969.6	4,057.2	3,053.2
Total Appropriated Disbursements	322.8	-	-
Total Non-Appropriated Disbursements	73.9	1,488.2	1,488.2
Balance Forward to Next Year	3,572.9	2,569.0	1,565.0

Explanation for Negative Ending Balance(s):

Arizona Historical Society

Expenditure Categories	FY 2023 Actuals	FY 2024 Estimate	FY 2025 Request
Personal Services	-	-	-
Employee Related Expenditures	24.5	-	-
Professional & Outside Services	42.6	-	-
Travel In-State	12.8	-	-
Travel Out-Of-State	2.9	-	-
Food	-	-	-
Aid To Organizations & Individuals	3.8	-	-
Other Operating Expenditures	208.9	-	-
Equipment	-	-	-
Capital Outlay	-	-	-
Capital Equipment	-	-	-
Non-Capital Equipment	15.7	-	-
Debt Service	-	-	-
Cost Allocation & Indirect Costs	-	-	-
Transfers-Out		<u> </u>	
Appropriated Expenditure Sub-Total:	311.1	<u> </u>	
Non-Lapsing Authority from Prior Years (no entry for BY)	-	-	-
Administrative Adjustments (no entry for BY)	11.7	-	-
Capital Projects (Land, Bldgs, Improv)	-	-	-
Appropriated 27th Pay Roll	-	-	-
Legislative Fund Transfers	-	-	-

Expenditure CategoriesActualsEstimateRequestPersonal Services73.9-Employee Related ExpendituresProfessional & Outside ServicesTravel In-StateTravel Out-Of-StateFoodAid To Organizations & IndividualsOther Operating Expenditures-1,488.21,4EquipmentCapital OutlayCapital EquipmentNon-Capital EquipmentDebt ServiceCost Allocation & Indirect CostsTransfers-Out	Agency:		Arizona Historical Society			
Residual Equity Transfer Transfer Due to Fund Balance Cap Prior Committed or Obligated Expenditures (no entry for AY) Non-Appropriated 27th Pay Roll Appropriated Expenditure Total: 322.8 Appropriated FTE  Non-Appropriated Expenditure  Expenditure Categories Personal Services Personal Services Personal Services Personal Services Travel In-State Travel In-State Travel Out-Of-State Food Aid To Organizations & Individuals Other Operating Expenditures  Equipment Capital Outlay Capital Equipment Non-Capital Equipment Non-Capital Equipment Non-Capital Equipment Non-Capital Equipment Non-Capital Equipment Non-Appropriated Expenditure Sub-Total: Transfers-Out Non-Appropriated Expenditure Sub-Total: Transfers Administrative Adjustments (no entry for BY) Administrative Adjustments (no entry for BY) Capital Transfers Transfers Residual Equity Transfer Transfer Indirect Cost Transfers Residual Equity Transfer Transfer Due to Fund Balance Cap	Fund:	HI2025	Donations Fund			
Residual Equity Transfer Transfer Due to Fund Balance Cap Prior Committed or Obligated Expenditures (no entry for AY) Non-Appropriated 27th Pay Roll Appropriated Expenditure Total: 322.8 Appropriated FTE  Non-Appropriated Expenditure  Expenditure Categories Personal Services Personal Services Personal Services Personal Services Travel In-State Travel In-State Travel Out-Of-State Food Aid To Organizations & Individuals Other Operating Expenditures  Equipment Capital Outlay Capital Equipment Non-Capital Equipment Non-Capital Equipment Debt Service Cost Allocation & Indirect Costs Transfers-Out Non-Appropriated Expenditure Sub-Total: Non-Lapsing Authority For Prior Years (no entry for BY) Administrative Adjustments (no entry for BY) Capital Transfers Transfer Indirect Transfers Residual Equity Transfer	IT Pr	oject Transfe	ers	-	-	-
Prior Committed or Obligated Expenditures (no entry for AY) Non-Appropriated 27th Pay Roll Appropriated Expenditure Total: Appropriated FTE  Non-Appropriated Expenditure  Expenditure Categories Personal Services Personal Services Professional & Outside Services Travel In-State Travel Out-Of-State Travel Out-Of-State Equipment Capital Equipment Capital Equipment Capital Equipment Debt Service Cost Allocation & Indirect Costs Transfers-Out Non-Appropriated Expenditure Sub-Total: Transfers Additional Slidys Improv) Administrative Adjustments (no entry for BY) Capital Equipment Capital Transfers IT Project Transfers Residual Equity Transfer		-		-	-	-
Non-Appropriated Expenditure Total: 322.8				-	-	-
Appropriated Expenditure Total: 322.8   -	Prior	Committed of	or Obligated Expenditures (no entry for AY)	-	-	-
Non-Appropriated Expenditure   FY 2023	Non-	Appropriated	27th Pay Roll	-	-	-
Non-Appropriated Expenditure   FY 2023	Appropria	ated Expend	iture Total:	322.8	-	-
Expenditure Categories         FY 2023 Actuals         FY 2024 Estimate         FY 2028 Request           Personal Services         73.9         -           Employee Related Expenditures         -         -           Professional & Outside Services         -         -           Travel In-State         -         -           Travel Out-Of-State         -         -           Food         -         -           Aid To Organizations & Individuals         -         -           Other Operating Expenditures         -         1,488.2         1,4           Equipment         -         -         -           Capital Outlay         -         -         -           Capital Equipment         -         -         -           Non-Capital Equipment         -         -         -           Debt Service         -         -         -           Cost Allocation & Indirect Costs         -         -         -           Transfers-Out         -         -         -           Non-Lapsing Authority from Prior Years (no entry for BY)         -         -           Administrative Adjustments (no entry for BY)         -         -           Capital Projects (Land, Bldgs,				-	-	-
Expenditure Categories       Actuals       Estimate       Request         Personal Services       73.9       -         Employee Related Expenditures       -       -         Professional & Outside Services       -       -         Travel In-State       -       -         Travel Out-Of-State       -       -         Food       -       -         Aid To Organizations & Individuals       -       -         Other Operating Expenditures       -       1,488.2       1,4         Equipment       -       -       -         Capital Equipment       -       -       -         Non-Capital Equipment       -       -       -         Debt Service       -       -       -         Cost Allocation & Indirect Costs       -       -       -         Transfers-Out       -       -       -         Non-Appropriated Expenditure Sub-Total:       73.9       1,488.2       1,4         Non-Lapsing Authority from Prior Years (no entry for BY)       -       -         Administrative Adjustments (no entry for BY)       -       -         Capital Projects (Land, Bidgs, Improv)       -       -         Appropriated 27th Pay Roll <td>Non</td> <td>-Appropria</td> <td>ted Expenditure</td> <td></td> <td></td> <td></td>	Non	-Appropria	ted Expenditure			
Employee Related Expenditures         -         -           Professional & Outside Services         -         -           Travel In-State         -         -           Travel Out-Of-State         -         -           Food         -         -           Aid To Organizations & Individuals         -         -           Other Operating Expenditures         -         1,488.2         1,4           Equipment         -         -         -           Capital Outlay         -         -         -           Capital Equipment         -         -         -           Non-Capital Equipment         -         -         -           Debt Service         -         -         -           Cost Allocation & Indirect Costs         -         -         -           Transfers-Out         -         -         -           Non-Appropriated Expenditure Sub-Total:         73.9         1,488.2         1,4           Non-Lapsing Authority from Prior Years (no entry for BY)         -         -           Administrative Adjustments (no entry for BY)         -         -           Capital Projects (Land, Bldgs, Improv)         -         -           Appropriated 27th Pay Roll </td <td>Expe</td> <td>enditure Cate</td> <td>egories</td> <td></td> <td></td> <td>FY 2025 Request</td>	Expe	enditure Cate	egories			FY 2025 Request
Professional & Outside Services         -         -         -           Travel In-State         -         -         -           Travel Out-Of-State         -         -         -           Food         -         -         -           Aid To Organizations & Individuals         -         -         -           Other Operating Expenditures         -         1,488.2         1,4           Equipment         -         -         -           Capital Outlay         -         -         -           Capital Equipment         -         -         -           Non-Capital Equipment         -         -         -           Debt Service         -         -         -           Cost Allocation & Indirect Costs         -         -         -           Transfers-Out         -         -         -           Non-Appropriated Expenditure Sub-Total:         73.9         1,488.2         1,4           Non-Lapsing Authority from Prior Years (no entry for BY)         -         -           Administrative Adjustments (no entry for BY)         -         -           Capital Projects (Land, Bldgs, Improv)         -         -           Appropriated 27th Pay Roll	Pers	onal Services	S	73.9	-	-
Travel In-State       -       -         Travel Out-Of-State       -       -         Food       -       -         Aid To Organizations & Individuals       -       -         Other Operating Expenditures       -       1,488.2       1,4         Equipment       -       -       -         Capital Outlay       -       -       -         Capital Equipment       -       -       -         Non-Capital Equipment       -       -       -         Debt Service       -       -       -         Cost Allocation & Indirect Costs       -       -       -         Transfers-Out       -       -       -         Non-Appropriated Expenditure Sub-Total:       73.9       1,488.2       1,4         Non-Lapsing Authority from Prior Years (no entry for BY)       -       -       -         Administrative Adjustments (no entry for BY)       -       -       -         Capital Projects (Land, Bldgs, Improv)       -       -       -         Appropriated 27th Pay Roll       -       -       -         Legislative Fund Transfers       -       -       -         IT Project Transfers       -       - <td< td=""><td>Emp</td><td>loyee Related</td><td>d Expenditures</td><td>-</td><td>-</td><td>-</td></td<>	Emp	loyee Related	d Expenditures	-	-	-
Travel Out-Of-State       -       -         Food       -       -         Aid To Organizations & Individuals       -       -         Other Operating Expenditures       -       1,488.2       1,488.2         Equipment       -       -         Capital Outlay       -       -         Capital Equipment       -       -         Non-Capital Equipment       -       -         Debt Service       -       -         Cost Allocation & Indirect Costs       -       -         Transfers-Out       -       -         Non-Appropriated Expenditure Sub-Total:       73.9       1,488.2         Non-Lapsing Authority from Prior Years (no entry for BY)       -       -         Administrative Adjustments (no entry for BY)       -       -         Capital Projects (Land, Bldgs, Improv)       -       -         Appropriated 27th Pay Roll       -       -         Legislative Fund Transfers       -       -         IT Project Transfers       -       -         Residual Equity Transfer       -       -         Transfer Due to Fund Balance Cap       -       -	Profe	essional & Ou	utside Services	-	-	-
Food       -       -         Aid To Organizations & Individuals       -       -         Other Operating Expenditures       -       1,488.2       1,4         Equipment       -       -         Capital Outlay       -       -         Capital Equipment       -       -         Non-Capital Equipment       -       -         Debt Service       -       -         Cost Allocation & Indirect Costs       -       -         Transfers-Out       -       -         Non-Appropriated Expenditure Sub-Total:       73.9       1,488.2         Non-Lapsing Authority from Prior Years (no entry for BY)       -       -         Administrative Adjustments (no entry for BY)       -       -         Capital Projects (Land, Bldgs, Improv)       -       -         Appropriated 27th Pay Roll       -       -         Legislative Fund Transfers       -       -         IT Project Transfers       -       -         Residual Equity Transfer       -       -         Transfer Due to Fund Balance Cap       -       -	Trav	el In-State		-	-	-
Aid To Organizations & Individuals       -       -       -       -       1,488.2       1,4       1,4       2       1,4       2       1,4       2       1,4       2       1,4       2       1,4       2       1,4       2       1,4       2       3       3       3       1,48       3       3       1,48       3       3       1,48       3       3       1,48       3       3       1,48       3       3       1,48       3       3       1,48       3       3       3       1,48       3       3       3	Trav	el Out-Of-Sta	te	-	-	-
Other Operating Expenditures       -       1,488.2       1,4         Equipment       -       -       -         Capital Outlay       -       -       -         Capital Equipment       -       -       -         Non-Capital Equipment       -       -       -         Debt Service       -       -       -         Cost Allocation & Indirect Costs       -       -       -         Transfers-Out       -       -       -         Non-Appropriated Expenditure Sub-Total:       73.9       1,488.2       1,4         Non-Lapsing Authority from Prior Years (no entry for BY)       -       -       -         Administrative Adjustments (no entry for BY)       -       -       -         Capital Projects (Land, Bldgs, Improv)       -       -       -         Appropriated 27th Pay Roll       -       -       -         Legislative Fund Transfers       -       -       -         IT Project Transfers       -       -       -         Residual Equity Transfer       -       -       -         Transfer Due to Fund Balance Cap       -       -       -	Food	I		-	-	-
Equipment       -       -         Capital Outlay       -       -         Capital Equipment       -       -         Non-Capital Equipment       -       -         Debt Service       -       -         Cost Allocation & Indirect Costs       -       -         Transfers-Out       -       -         Non-Appropriated Expenditure Sub-Total:       73.9       1,488.2       1,4         Non-Lapsing Authority from Prior Years (no entry for BY)       -       -       -         Administrative Adjustments (no entry for BY)       -       -       -         Capital Projects (Land, Bldgs, Improv)       -       -       -         Appropriated 27th Pay Roll       -       -       -         Legislative Fund Transfers       -       -       -         IT Project Transfers       -       -       -         Residual Equity Transfer       -       -       -         Transfer Due to Fund Balance Cap       -       -       -	Aid T	o Organizati	ons & Individuals	-	-	-
Capital Outlay       -       -         Capital Equipment       -       -         Non-Capital Equipment       -       -         Debt Service       -       -         Cost Allocation & Indirect Costs       -       -         Transfers-Out       -       -         Non-Appropriated Expenditure Sub-Total:       73.9       1,488.2         Non-Lapsing Authority from Prior Years (no entry for BY)       -       -         Administrative Adjustments (no entry for BY)       -       -         Capital Projects (Land, Bldgs, Improv)       -       -         Appropriated 27th Pay Roll       -       -         Legislative Fund Transfers       -       -         IT Project Transfers       -       -         Residual Equity Transfer       -       -         Transfer Due to Fund Balance Cap       -       -	Othe	r Operating E	Expenditures	-	1,488.2	1,488.2
Capital Equipment  Non-Capital Equipment  Debt Service  Cost Allocation & Indirect Costs  Transfers-Out  Non-Appropriated Expenditure Sub-Total:  Non-Lapsing Authority from Prior Years (no entry for BY)  Administrative Adjustments (no entry for BY)  Capital Projects (Land, Bldgs, Improv)  Appropriated 27th Pay Roll  Legislative Fund Transfers  IT Project Transfers  Residual Equity Transfer  Transfer Due to Fund Balance Cap	Equi	pment		-	-	-
Non-Capital Equipment  Debt Service  Cost Allocation & Indirect Costs  Transfers-Out  Non-Appropriated Expenditure Sub-Total:  Non-Lapsing Authority from Prior Years (no entry for BY)  Administrative Adjustments (no entry for BY)  Capital Projects (Land, Bldgs, Improv)  Appropriated 27th Pay Roll  Legislative Fund Transfers  IT Project Transfers  Residual Equity Transfer  Transfer Due to Fund Balance Cap	Capi	tal Outlay		-	-	-
Debt Service	Capi	tal Equipmen	t	-	-	-
Cost Allocation & Indirect Costs Transfers-Out  Non-Appropriated Expenditure Sub-Total: 73.9 1,488.2 1,4  Non-Lapsing Authority from Prior Years (no entry for BY)	Non-	Capital Equip	oment	-	-	-
Transfers-Out  Non-Appropriated Expenditure Sub-Total: 73.9 1,488.2 1,4  Non-Lapsing Authority from Prior Years (no entry for BY)	Debt	Service		-	-	-
Non-Appropriated Expenditure Sub-Total:  Non-Lapsing Authority from Prior Years (no entry for BY)  Administrative Adjustments (no entry for BY)  Capital Projects (Land, Bldgs, Improv)  Appropriated 27th Pay Roll  Legislative Fund Transfers  IT Project Transfers  Residual Equity Transfer  Transfer Due to Fund Balance Cap  1,488.2  1,488.2  1,488.2  1,488.2  1,488.2  1,488.2  1	Cost	Allocation &	Indirect Costs	-	-	-
Non-Lapsing Authority from Prior Years (no entry for BY)  Administrative Adjustments (no entry for BY)  Capital Projects (Land, Bldgs, Improv)  Appropriated 27th Pay Roll  Legislative Fund Transfers  IT Project Transfers  Residual Equity Transfer  Transfer Due to Fund Balance Cap	Tran	sfers-Out				
Administrative Adjustments (no entry for BY)  Capital Projects (Land, Bldgs, Improv)  Appropriated 27th Pay Roll  Legislative Fund Transfers  IT Project Transfers  Residual Equity Transfer  Transfer Due to Fund Balance Cap			Non-Appropriated Expenditure Sub-Total:	73.9	1,488.2	1,488.2
Capital Projects (Land, Bldgs, Improv)	Non-	Lapsing Auth	nority from Prior Years (no entry for BY)	-	-	
Appropriated 27th Pay Roll	Adm	inistrative Ad	justments (no entry for BY)	-	-	
Legislative Fund Transfers	Capi	tal Projects (I	_and, Bldgs, Improv)	-	-	
IT Project Transfers	Appr	opriated 27th	Pay Roll	-	-	
Residual Equity Transfer Transfer Due to Fund Balance Cap	Legis	slative Fund <sup>-</sup>	Transfers	-	-	
Transfer Due to Fund Balance Cap	IT Pr	oject Transfe	ers	-	-	
	Resi	dual Equity T	ransfer	-	-	
Prior Committed or Obligated Expenditures (no entry for AY)	Tran	sfer Due to F	und Balance Cap	-	-	
	Prior	Committed of	or Obligated Expenditures (no entry for AY)	-	-	

Non-Appropriated 27th Pay Roll

Agency:		Arizona Historical Society			
Fund:	HI2025	Donations Fund			
Non-Appro	opriated Ex	penditure Total:	73.9	1,488.2	1,488.2
Non-Appropriated FTE		0.3	-	-	

Agency:	Arizona Historical Society
Agency:	Arizona historicai Society

Fund: HI2026 Non Expendable Trust Fund

This trust fund holds donations limited by specific donor intent. The use of these funds is restricted based on the donor's intent, including the use of the fund balance. Only the interest earned by the fund each year can be expended, per donor restrictio

Cash Flow Summary	FY 2023 Actuals	FY 2024 Estimate	FY 2025 Request
Beginning Balance	147.6	153.3	153.3
Revenue (from Revenue Schedule)	5.8	-	-
Total Available	153.3	153.3	153.3
Total Appropriated Disbursements	-	-	-
Total Non-Appropriated Disbursements	-	-	-
Balance Forward to Next Year	153.3	153.3	153.3

Explanation for Negative Ending Balance(s):

Arizona Historical Society

Expenditure Categories	FY 2023 Actuals	FY 2024 Estimate	FY 2025 Request
Personal Services	-	-	-
Employee Related Expenditures	-	-	-
Professional & Outside Services	-	-	-
Travel In-State	-	-	-
Travel Out-Of-State	-	-	-
Food	-	-	-
Aid To Organizations & Individuals	-	-	-
Other Operating Expenditures	-	-	-
Equipment	-	-	-
Capital Outlay	-	-	-
Capital Equipment	-	-	-
Non-Capital Equipment	-	-	-
Debt Service	-	-	-
Cost Allocation & Indirect Costs	-	-	-
Transfers-Out	<u>-</u>	<u>-</u>	-
Appropriated Expenditure Sub-Total:	-		-
Non-Lapsing Authority from Prior Years (no entry for BY)	-	-	-
Administrative Adjustments (no entry for BY)	-	-	-
Capital Projects (Land, Bldgs, Improv)	-	-	-
Appropriated 27th Pay Roll	-	-	-
Legislative Fund Transfers	-	-	-
IT Project Transfers	-	-	-

Agency:		Arizona Historical Society			
Fund: H	12026	Non Expendable Trust Fund			
Residual	Equity T	ransfer	-	-	
Transfer	Due to F	und Balance Cap	-	-	
Prior Cor	nmitted c	or Obligated Expenditures (no entry for AY)	-	-	
Non-App	ropriated	27th Pay Roll	-	-	
Appropriated	Expend	iture Total:	-	-	
Appropriated	FTE		-	-	
Non-Ap	propriat	red Expenditure			
Expendit	ture Cate	gories	FY 2023 Actuals	FY 2024 Estimate	FY 2025 Request
Personal	Services	;	-	-	
Employe	e Related	d Expenditures	-	-	
Professio	onal & Ou	tside Services	-	-	
Travel In-	-State		-	-	
Travel O	ut-Of-Sta	te	-	-	
Food			-	-	
Aid To O	rganizatio	ons & Individuals	-	-	
Other Op	erating E	xpenditures	-	-	
Equipme	nt		-	-	
Capital O	Outlay		-	-	
Capital E	quipmen	t	-	-	
Non-Cap	ital Equip	oment	-	-	
Debt Ser	vice		-	-	
Cost Allo	cation &	Indirect Costs	-	-	
Transfers	s-Out				
		Non-Appropriated Expenditure Sub-Total:			
Non-Laps	sing Auth	ority from Prior Years (no entry for BY)	-	-	
Administr	rative Adj	ustments (no entry for BY)	-	-	
Capital P	rojects (l	Land, Bldgs, Improv)	-	-	
Appropria	ated 27th	Pay Roll	-	-	
Legislativ	e Fund 7	ransfers	-	-	
IT Projec	t Transfe	rs	-	-	
Residual	Equity T	ransfer	-	-	
Transfer	Due to F	und Balance Cap	-	-	
Prior Cor	mmitted c	r Obligated Expenditures (no entry for AY)	-	-	
Non-App	ropriated	27th Pay Roll	-	-	
Non-Appropri	iated Exp	penditure Total:	-	-	

Date Printed:

Agency:		Arizona Historical Society
Fund:	HI2026	Non Expendable Trust Fund

Non-Appropriated FTE

Agency: Arizona Historical Society

Fund: HI2125 Historical Society Preservation/Restoration Fund

Monies are received for research and photo requests provided by the museum's library staff. Funds are used for copying, preserving, and restoring historic photographs and negatives.

Cash Flow Summary	FY 2023 Actuals	FY 2024 Estimate	FY 2025 Request
Beginning Balance	70.0	92.0	92.0
Revenue (from Revenue Schedule)	43.8	-	-
Total Available	113.8	92.0	92.0
Total Appropriated Disbursements	21.8	-	-
Total Non-Appropriated Disbursements	-	-	-
Balance Forward to Next Year	92.0	92.0	92.0

Explanation for Negative Ending Balance(s):

Arizona Historical Society

Expenditure Categories	FY 2023 Actuals	FY 2024 Estimate	FY 2025 Request
Personal Services	-	-	-
Employee Related Expenditures	-	-	-
Professional & Outside Services	3.5	-	-
Travel In-State	0.5	-	-
Travel Out-Of-State	-	-	-
Food	-	-	-
Aid To Organizations & Individuals	-	-	-
Other Operating Expenditures	17.9	-	-
Equipment	-	-	-
Capital Outlay	-	-	-
Capital Equipment	-	-	-
Non-Capital Equipment	-	-	-
Debt Service	-	-	-
Cost Allocation & Indirect Costs	-	-	-
Transfers-Out	-	-	-
Appropriated Expenditure Sub-Total:	21.8	-	-
Non-Lapsing Authority from Prior Years (no entry for BY)	-	-	-
Administrative Adjustments (no entry for BY)	(0.0)	-	-
Capital Projects (Land, Bldgs, Improv)	-	-	-
Appropriated 27th Pay Roll	-	-	-
Legislative Fund Transfers	-	-	-
IT Project Transfers	-	-	-

Agency:		Arizona Historical Society			
Fund:	HI2125	Historical Society Preservation/Restoration	n Fund		
Resi	idual Equity 1	ransfer	-	-	-
Tran	sfer Due to F	Fund Balance Cap	-	-	-
Prio	r Committed	or Obligated Expenditures (no entry for AY)	-	-	-
Non-	-Appropriated	d 27th Pay Roll	-	-	-
Appropriated Expenditure Total:		liture Total:	21.8	-	-
Appropri	ated FTE		-	-	_

Expenditure Categories	FY 2023 Actuals	FY 2024 Estimate	FY 2025 Request
Personal Services			
Employee Related Expenditures	-	-	
Professional & Outside Services	-	-	
Travel In-State	-	-	
Travel Out-Of-State	-	-	
Food	-	-	
Aid To Organizations & Individuals	-	-	
Other Operating Expenditures	-	-	
Equipment	-	-	
Capital Outlay	-	-	
Capital Equipment	-	-	
Non-Capital Equipment	-	-	
Debt Service	-	-	
Cost Allocation & Indirect Costs	-	-	
Transfers-Out	-	-	
Non-Appropriated Expenditure Sub-Total:	-	-	
Non-Lapsing Authority from Prior Years (no entry for BY)			
Administrative Adjustments (no entry for BY)	-	-	
Capital Projects (Land, Bldgs, Improv)	-	-	
Appropriated 27th Pay Roll	-	-	
Legislative Fund Transfers	-	-	
IT Project Transfers	-	-	
Residual Equity Transfer	-	-	
Transfer Due to Fund Balance Cap	-	-	
Prior Committed or Obligated Expenditures (no entry for AY)	-	-	
Non-Appropriated 27th Pay Roll	-	-	
-Appropriated Expenditure Total:	_	-	

Agency:		Arizona Historical Society
Fund:	HI2125	Historical Society Preservation/Restoration Fund

Non-Appropriated FTE

Agency: Arizona Historical Society

Fund: HI2500 IGA and ISA Fund

This fund was established for state agencies as a clearing account to properly account for, control, and report receipts and disbursements associated with intergovernmental and interagency service agreements, which are not reported in other funds.

Cash Flow Summary	FY 2023 Actuals	FY 2024 Estimate	FY 2025 Request
Beginning Balance	-	-	-
Revenue (from Revenue Schedule)	-	-	-
Total Available	-	-	-
Total Appropriated Disbursements	-	-	-
Total Non-Appropriated Disbursements	-	-	-
Balance Forward to Next Year	-	-	-

Explanation for Negative Ending Balance(s): Arizona Historical Society

Expenditure Categories	FY 2023 Actuals	FY 2024 Estimate	FY 2025 Request
Personal Services	-	-	-
Employee Related Expenditures	-	-	-
Professional & Outside Services	-	-	-
Travel In-State	-	-	-
Travel Out-Of-State	-	-	-
Food	-	-	-
Aid To Organizations & Individuals	-	-	-
Other Operating Expenditures	-	-	-
Equipment	-	-	-
Capital Outlay	-	-	-
Capital Equipment	-	-	-
Non-Capital Equipment	-	-	-
Debt Service	-	-	-
Cost Allocation & Indirect Costs	-	-	-
Transfers-Out	<u>-</u>	<u>-</u>	-
Appropriated Expenditure Sub-Total:	<u> </u>	<u> </u>	-
Non-Lapsing Authority from Prior Years (no entry for BY)	-	-	-
Administrative Adjustments (no entry for BY)	-	-	-
Capital Projects (Land, Bldgs, Improv)	-	-	-
Appropriated 27th Pay Roll	-	-	-
Legislative Fund Transfers	-	-	-
IT Project Transfers	-	-	-

Agency:	Arizona Historical Society			
Fund: HI2500	IGA and ISA Fund			
Residual Equity	Transfer	-	-	
Transfer Due to	Fund Balance Cap	-	-	
Prior Committed	or Obligated Expenditures (no entry for AY)	-	-	
Non-Appropriate	d 27th Pay Roll	-	-	
Appropriated Expen	diture Total:	-	-	
Appropriated FTE		-	-	
Non-Appropri	ated Expenditure			
Expenditure Ca	regories	FY 2023 Actuals	FY 2024 Estimate	FY 2025 Request
Personal Service	es	-	-	
Employee Relate	ed Expenditures	-	-	
Professional & C	outside Services	-	-	
Travel In-State		-	-	
Travel Out-Of-St	ate	-	-	
Food		-	-	
Aid To Organiza	tions & Individuals	-	-	
Other Operating	Expenditures	-	-	
Equipment		-	-	
Capital Outlay		-	-	
Capital Equipme	nt	-	-	
Non-Capital Equ	ipment	-	-	
Debt Service		-	-	
Cost Allocation &	Indirect Costs	-	-	
Transfers-Out				
	Non-Appropriated Expenditure Sub-Total:			
Non-Lapsing Au	hority from Prior Years (no entry for BY)	-	-	
Administrative A	djustments (no entry for BY)	-	-	
•	(Land, Bldgs, Improv)	-	-	
Appropriated 27		-	-	
Legislative Fund		-	-	
IT Project Transf		-	-	
Residual Equity		-	-	
	Fund Balance Cap	-	-	
	or Obligated Expenditures (no entry for AY)	-	-	
Non-Appropriate	·	-	-	
Non-Appropriated Ex	cpenditure Total:	-	-	

Date Printed:

Agency:		Arizona Historical Society
Fund:	HI2500	IGA and ISA Fund

Non-Appropriated FTE

Agency: Arizona Historical Society

Fund: HI2900 Permanent AZ Historical Society Revolving Fund

The fund consists of all monies received by the society from the operation of gift shops, book shops, food service facilities, and charges for the use of or admission into any of the society's facilities. Facility rental funds are used for staffing, repairs and maintenance for the Museums.

Cash Flow Summary	FY 2023 Actuals	FY 2024 Estimate	FY 2025 Request
Beginning Balance	744.2	621.4	856.4
Revenue (from Revenue Schedule)	438.6	235.0	311.1
Total Available	1,182.9	856.4	1,167.5
Total Appropriated Disbursements	265.3	-	1,449.2
Total Non-Appropriated Disbursements	296.3	-	-
Balance Forward to Next Year	621.4	856.4	(281.7)

Explanation for Negative Ending Balance(s): Arizona Historical Society

Expenditure Categories	FY 2023 Actuals	FY 2024 Estimate	FY 2025 Request
Personal Services	-	-	-
Employee Related Expenditures	108.2	-	-
Professional & Outside Services	28.6	-	-
Travel In-State	9.4	-	-
Travel Out-Of-State	-	-	-
Food	-	-	-
Aid To Organizations & Individuals	-	-	-
Other Operating Expenditures	116.9	-	1,449.2
Equipment	-	-	-
Capital Outlay	-	-	-
Capital Equipment	-	-	-
Non-Capital Equipment	-	-	-
Debt Service	-	-	-
Cost Allocation & Indirect Costs	-	-	-
Transfers-Out	-	-	-
Appropriated Expenditure Sub-Total:	263.0	-	1,449.2
Non-Lapsing Authority from Prior Years (no entry for BY)	-	-	-
Administrative Adjustments (no entry for BY)	2.3	-	-
Capital Projects (Land, Bldgs, Improv)	-	-	-
Appropriated 27th Pay Roll	-	-	-
Legislative Fund Transfers	-	-	-
IT Project Transfers	-	-	-

Agency:	Arizona Historical Society			
Fund: HI2	900 Permanent AZ Historical Society R	evolving Fund		
Residual E	quity Transfer	-	-	
Transfer D	ue to Fund Balance Cap	-	-	
Prior Comr	nitted or Obligated Expenditures (no entry for AY)	-	-	
Non-Appro	priated 27th Pay Roll	-	-	
Appropriated E	xpenditure Total:	265.3	-	1,449.
Appropriated F	TE	-	-	
Non-Appr	opriated Expenditure			
Expenditu	re Categories	FY 2023 Actuals	FY 2024 Estimate	FY 2025 Request
Personal S	ervices	296.3	-	
Employee	Related Expenditures	-	-	
Professiona	al & Outside Services	-	-	
Travel In-S	tate	-	-	
Travel Out-	-Of-State	-	-	
Food		-	-	
Aid To Org	anizations & Individuals	-	-	
Other Oper	rating Expenditures	-	-	
Equipment		-	-	
Capital Out	tlay	-	-	
Capital Equ	uipment	-	-	
Non-Capita	al Equipment	-	-	
Debt Servi	ce	-	-	
Cost Alloca	ation & Indirect Costs	-	-	
Transfers-0	Out	<u> </u>		
	Non-Appropriated Expenditure Sub-Tot	tal: 296.3		
Non-Lapsir	ng Authority from Prior Years (no entry for BY)	-	-	
Administrat	tive Adjustments (no entry for BY)	-	-	
Capital Pro	jects (Land, Bldgs, Improv)	-	-	
Appropriate	ed 27th Pay Roll	-	-	
Legislative	Fund Transfers	-	-	
IT Project 7	Fransfers	-	-	
Residual E	quity Transfer	-	-	
Transfer D	ue to Fund Balance Cap	-	-	
Prior Comr	nitted or Obligated Expenditures (no entry for AY)	-	-	
Non-Appro	priated 27th Pay Roll	-	-	

Non-Appropriated Expenditure Total:

Date Printed:

296.3

Agency:		Arizona Historical Society			
Fund:	HI2900	Permanent AZ Historical Society Revolving Fund			
Non-Appr	opriated FTI		10.0	-	-

Agency: Arizona Historical Society

Fund: HI3240 Crisis Contingency and Safety Net fund

Cash Flow Summary	FY 2023 Actuals	FY 2024 Estimate	FY 2025 Request
Beginning Balance	-	-	-
Revenue (from Revenue Schedule)	-	-	-
Total Available	-	-	-
Total Appropriated Disbursements	-	-	-
Total Non-Appropriated Disbursements	-	-	-
Balance Forward to Next Year	-	-	-

Explanation for Negative Ending Balance(s):

Arizona Historical Society

Expenditure Categories	FY 2023 Actuals	FY 2024 Estimate	FY 2025 Request
Personal Services	-	-	-
Employee Related Expenditures	-	-	-
Professional & Outside Services	-	-	-
Travel In-State	-	-	-
Travel Out-Of-State	-	-	-
Food	-	-	-
Aid To Organizations & Individuals	-	-	-
Other Operating Expenditures	-	-	-
Equipment	-	-	-
Capital Outlay	-	-	-
Capital Equipment	-	-	-
Non-Capital Equipment	-	-	-
Debt Service	-	-	-
Cost Allocation & Indirect Costs	-	-	-
Transfers-Out	<u>-</u>	<u> </u>	
Appropriated Expenditure Sub-Total:	-		-
Non-Lapsing Authority from Prior Years (no entry for BY)	-	-	-
Administrative Adjustments (no entry for BY)	-	-	-
Capital Projects (Land, Bldgs, Improv)	-	-	-
Appropriated 27th Pay Roll	-	-	-
Legislative Fund Transfers	-	-	-
IT Project Transfers	-	-	-
Residual Equity Transfer	-	-	-

Agency:		Arizona Historical Society			
Fund:	HI3240	Crisis Contingency and Safety Net fund			
Tran	sfer Due to F	und Balance Cap	-	-	
Prio	r Committed o	or Obligated Expenditures (no entry for AY)	-	-	
Non-	-Appropriated	I 27th Pay Roll	-	-	
Appropri:	ated Expend	iture Total:	-	-	
Appropri	ated FTE		-	-	
Non	-Appropria	ted Expenditure			
Expe	enditure Cate	egories	FY 2023 Actuals	FY 2024 Estimate	FY 2025 Request
Pers	sonal Services	S	-	-	
Emp	oloyee Relate	d Expenditures	-	-	
Prof	essional & Ou	utside Services	-	-	
Trav	el In-State		-	-	
Trav	el Out-Of-Sta	nte	-	-	
Food	d		-	-	
Aid <sup>-</sup>	To Organizati	ons & Individuals	-	-	
Othe	er Operating E	Expenditures	-	-	
Equi	ipment		-	-	
Capi	ital Outlay		-	-	
Capi	ital Equipmen	nt	-	-	
Non-	-Capital Equip	oment	-	-	
Deb	t Service		-	-	
Cost	t Allocation &	Indirect Costs	-	-	
Tran	sfers-Out				
		Non-Appropriated Expenditure Sub-Total:			
	. •	nority from Prior Years (no entry for BY)	-	-	
		justments (no entry for BY)	-	-	
Capi	ital Projects (l	Land, Bldgs, Improv)	-	-	
Appı	ropriated 27th	n Pay Roll	-	-	
Legi	slative Fund	Transfers	-	-	
IT P	roject Transfe	ers	-	-	

Non-Appropriated FTE

Residual Equity Transfer

Transfer Due to Fund Balance Cap

Non-Appropriated 27th Pay Roll

Non-Appropriated Expenditure Total:

Prior Committed or Obligated Expenditures (no entry for AY)

Agency:	Arizona Historical Society	

# **Funding Issue List**

Agency:	Arizona Historical Society	
		FY 2025

Total: - 1,449.2

Priority Funding Issue Title	Total FTE	Total Amount	General Fund	Other Appropriated Funds	Non- Appropriated Funds
1 FY25 Appropriation Increase	-	1,449.2	<u>-</u>	1,449.2	

1,449.2

# **Funding Issue Detail**

Agency:	Arizona Historical Society		
ssue:	1 FY25 Appropriation Increase		Calculated ERE: Uniform Allowance
Progi	ram: Arizona Historical Society		
Fund	: HI2900 Permanent AZ Historical Society Revolvi	na Fund (Appro	oriated)
		.,	Jilateu)
	Expenditure Categories	FY 2025	onateu)
7000	Expenditure Categories  Other Operating Expenditures		orrated)

#### **Funding Issue Narrative**

#### Agency: Arizona Historical Society

#### Issue: 1 FY25 Appropriation Increase

#### **Description of Issue:**

Non-competitive salaries significantly impact agency-wide recruitment and retention efforts.

Current staff headcounts and listed positions are insufficient to meet the operational needs of AHS at-present. Investment will further development and revenue-generation efforts.

Increases to annual fees (e.g. IT Services, utilities, repair/maintenance) have resulted in a deficit budget for FY24; an appropriations increase is required to resolve this for FY25.

#### Proposal:

AHS requests a total annual appropriations increase of \$1,449,220 to resolve budget deficiencies and non-competitive salaries which limit recruitment and retention efforts.

An appropriations increase to payroll of \$92,574.50 and ERE increase of \$39,918.12 to support a salary increase to all current/posted staff positions, to be competitive with similar in-state agencies and private organizations.

An appropriations increase to payroll of \$341,796.71 and ERE increase of \$147,382.74 to support new positions or changes to existing positions.

An appropriations increase to other expense categories of \$831,335 to support increased fees, deferred maintenance and repair costs, and to further future development efforts.

## Alternatives Considered:

Grant funding provides a limited-term solution to select areas of operations, but none have yet been secured to support FY24 or FY25 operations.

A sustainable endowment has been considered, and AHS' Development Coordinator is tasked with securing major gifts in excess of \$200,000 in the coming years.

AHS has included an up-to-date report on its outstanding maintenance projects as part of its FY25 CIP submission. It hopes to work with ADOA to implement immediate repairs on those sites with greatest need. A dedicated increase to the agency's annual maintenance budget would allow AHS to implement a rolling schedule of planned preventative maintenance across its various properties/sites.

However, no direct, immediate, or long-term funding solution yet exists to resolve these issues. It is simply one of AHS, as a State agency, being outbid and non-competitive within its unique labor markets.

# Impact of Not Funding This Year:

AHS will continue to experience difficulty in recruiting and retaining staff. As stated by staff in the agency's 2023 Employee Satisfaction Survey, without adequate compensation for its staff, AHS will always be transient and a stepping stone for professionals to find their next, real job.

Without funding to approve the creation of new staff positions, AHS will continue to be limited in the services it can provide. Staff are stretched thin in their current capacities and cannot take on additional tasks.

Without additional funding to support AHS operations, deferred maintenance projects will continue to accumulate. Several of AHS' historically-registered properties are in an "at-risk" state where they are no longer safe for occupancy and will soon be at risk of collapse.

#### **Statutory Reference:**

Equipment to be Purchased (if applicable):

Classification of New Positions:

Annualization(s):

Alignment with Agency's Strategic Plan or Statutory Responsibilities: Goal 1.1.

#### **Funding Issue Narrative**

#### Agency: Arizona Historical Society

#### Issue: 1 FY25 Appropriation Increase

Impact on Historically Underserved, Marginalized, or Adversely Affected Groups: AHS operates 4 museums in regions with diverse and underserved communities. Its Yuma, Phoenix, and Tucson campuses benefit a variety of minority, low-income, and first-generation communities; its facilities provide useful training and experience in furtherance of education while improving the quality of life and social welfare of the communities served.

Without competitive salaries, AHS continues to do those who work in its employ a disservice. Staff with Masters Degrees and PhDs work for so little that they hold second jobs to cover expenses. If improvements are not made soon, AHS risks continued closures of its facilities and limitations in its offered services, as well as a reduced ability provide sustainable employment and professional development in local, underserved communities.

Without an increase to its operational funds, AHS' facilities will continue to deteriorate, imperiling the care and management of the agency's collections and archives. AHS' permanent exhibits are 30 years old; many of their cutting-edge technologies from 1995 no longer work and are broken in-place. In order to best serve the people of Arizona in the celebration and promotion of its history, AHS requires the resources necessary to manage and maintain its sites and services.

How has feedback been incorporated from groups directly impacted by proposal?:

Description of how this furthers the Governor's priorities:

AHS works with the State of Arizona to complete an annual Employee Satisfaction Survey each Spring. Staff feedback from FY22 and FY23, as well as their input across the FY24 update to the Strategic Plan (Goal 1.1) and an agency-wide spring 2022 SWOT analysis, has directly informed the development of this request.

Agency: Arizona Historical Society

Appropriated Funds		FY 2023 Actuals	FY 2024 Expenditure Plan	FY 2025 Funding Issue	FY 2025 Total Request
Progran	Program:				
HIA-1-0	Arizona Historical Society	3,842.2	3,045.8	1,449.2	4,495.0
	Appropriated Funds Total:	3,842.2	3,045.8	1,449.2	4,495.0
	Expenditure Categories				
	FTE	39.7	50.9	-	50.9
	Personal Services	1,539.8	1,420.8	-	1,420.8
	Employee Related Expenditures	797.2	626.0	-	626.0
	Subtotal Personal Services and ERE	2,337.0	2,046.8	-	2,046.8
	Professional & Outside Services	81.3	-	-	-
	Travel In-State	27.9	-	-	-
	Travel Out-Of-State	4.7	-	-	-
	Aid To Organizations & Individuals	44.1	-	-	-
	Other Operating Expenditures	1,327.7	999.0	1,449.2	2,448.2
	Non-Capital Equipment	19.4	-	-	-
	Expenditure Categories Total:	3,842.2	3,045.8	1,449.2	4,495.0

Agen	cy: Arizona Historical Society				
Non	-Appropriated	FY 2023 Actuals	FY 2024 Expenditure Plan	FY 2025 Funding Issue	FY 2025 Total Request
Progra	am:		<u> </u>		
HIA-1-0	Arizona Historical Society	392.1	1,518.2	-	1,518.2
	Non-Appropriated Total:	392.1	1,518.2	-	1,518.2
	Expenditure Categories				
	FTE	11.3	-	-	-
	Personal Services	392.1	-	-	-
	Employee Related Expenditures	-	<u>-</u>		-
	Subtotal Personal Services and ERE	392.1	-	-	-
	Professional & Outside Services	-	-	-	-
	Travel In-State	-	-	-	-
	Travel Out-Of-State	-	-	-	-
	Aid To Organizations & Individuals	-	-	-	-
	Other Operating Expenditures	-	1,518.2	-	1,518.2
	Non-Capital Equipment	-	-	-	-
	Expenditure Categories Total:	392.1	1,518.2		1,518.2
	Arizona Historical Society Total for All Funds:	4,234.3	4,564.0	1,449.2	6,013.2
Арр	ropriated and Non-Appropriated	FY 2023 Actuals	FY 2024 Expenditure Plan	FY 2024 Funding Issue	FY 2025 Total Request
HIA-1-0	Arizona Historical Society	4,234.3	4,564.0	1,449.2	6,013.2
	Arizona Historical Society Total for All Funds:	4,234.3	4,564.0	1,449.2	6,013.2

Agency:		Arizona Historical Society
Fund:	AA1000	General Fund (Appropriated)

		FY 2023 Actuals	FY 2024 Expenditure Plan	FY 2025 Funding Issue	FY 2025 Total Request
Progran	n:				
HIA-1-0	Arizona Historical Society	3,208.1	3,045.8	-	3,045.8
	General Fund (Appropriated) Summary Total:	3,208.1	3,045.8	-	3,045.8
	Expenditure Categories				
	FTE	39.7	50.9	-	50.9
	Personal Services	1,539.8	1,420.8	-	1,420.8
	Employee Related Expenditures	656.3	626.0	-	626.0
	Subtotal Personal Services and ERE	2,196.1	2,046.8	-	2,046.8
	Professional & Outside Services	3.5	-	-	-
	Travel In-State	5.4	-	-	-
	Travel Out-Of-State	1.8	-	-	-
	Aid To Organizations & Individuals	40.4	-	-	-
	Other Operating Expenditures	960.4	999.0	-	999.0
	Non-Capital Equipment	0.6	-	-	-
	Expenditure Categories Total:	3,208.1	3,045.8		3,045.8

Agency:		Arizona Historical Society
Fund:	HI2000	Federal Grants Fund (Appropriated)

		FY 2023 Actuals	FY 2024 Expenditure Plan	FY 2025 Funding Issue	FY 2025 Total Request
Progran	n:				
HIA-1-0	Arizona Historical Society	38.1	-	-	-
F	ederal Grants Fund (Appropriated) Summary Total:	38.1	-	-	-
	Expenditure Categories				
	FTE	-	-	-	-
	Personal Services	-	<del>-</del>	-	-
	Employee Related Expenditures	8.3	-	-	-
	Subtotal Personal Services and ERE	8.3	-	-	-
	Professional & Outside Services	3.1	-	-	-
	Travel In-State	-	-	-	-
	Travel Out-Of-State	-	-	-	-
	Aid To Organizations & Individuals	-	-	-	-
	Other Operating Expenditures	23.7	-	-	-
	Non-Capital Equipment	3.0	-	-	-
	Expenditure Categories Total:	38.1			-

Agency:		Arizona Historical Society
Fund:	HI2000	Federal Grants Fund (Non-Appropriated)

		FY 2023 Actuals	FY 2024 Expenditure Plan	FY 2025 Funding Issue	FY 2025 Total Request
Program	n:				
HIA-1-0	Arizona Historical Society	21.9	30.0	-	30.0
	Federal Grants Fund (Non-Appropriated) Summary Total:	21.9	30.0	-	30.0
	Expenditure Categories				
	FTE	1.0	-	-	-
	Personal Services	21.9	-	-	-
	Employee Related Expenditures	-	-	-	-
	Subtotal Personal Services and ERE	21.9	-	-	-
	Professional & Outside Services	-	-	-	-
	Travel In-State	-	-	-	-
	Travel Out-Of-State	-	-	-	-
	Aid To Organizations & Individuals	-	-	-	-
	Other Operating Expenditures	-	30.0	-	30.0
	Non-Capital Equipment	-	-	-	-
	Expenditure Categories Total:	21.9	30.0		30.0

Agency:		Arizona Historical Society
Fund:	HI2025	Donations Fund (Appropriated)

		FY 2023 Actuals	FY 2024 Expenditure Plan	FY 2025 Funding Issue	FY 2025 Total Request
Progran	n:				
HIA-1-0	Arizona Historical Society	311.1	-	-	-
Do	Donations Fund (Appropriated) Summary Total:			-	-
	Expenditure Categories				
	FTE	-	-	-	-
	Personal Services	-	-	-	-
	Employee Related Expenditures	24.5	-	-	-
	Subtotal Personal Services and ERE	24.5	-	-	-
	Professional & Outside Services	42.6	-	-	-
	Travel In-State	12.8	-	-	-
	Travel Out-Of-State	2.9	-	-	-
	Aid To Organizations & Individuals	3.8	-	-	-
	Other Operating Expenditures	208.9	-	-	-
	Non-Capital Equipment	15.7	-	-	-
	Expenditure Categories Total:	311.1			-

Agency:		Arizona Historical Society
Fund:	HI2025	Donations Fund (Non-Appropriated)

		FY 2023 Actuals	FY 2024 Expenditure Plan	FY 2025 Funding Issue	FY 2025 Total Request
Program	1:		-		
HIA-1-0	Arizona Historical Society	73.9	1,488.2	-	1,488.2
Do	onations Fund (Non-Appropriated) Summary Total:	73.9	1,488.2	-	1,488.2
	Expenditure Categories				
	FTE	0.3	-	-	-
	Personal Services	73.9	-	-	-
	Employee Related Expenditures		<u>-</u>		-
	Subtotal Personal Services and ERE	73.9	-	-	-
	Professional & Outside Services	-	-	-	-
	Travel In-State	-	-	-	-
	Travel Out-Of-State	-	-	-	-
	Aid To Organizations & Individuals	-	-	-	-
	Other Operating Expenditures	-	1,488.2	-	1,488.2
	Non-Capital Equipment	-	-	-	-
	Expenditure Categories Total:	73.9	1,488.2		1,488.2

Agency:		Arizona Historical Society
Fund:	HI2125	Historical Society Preservation/Restoration Fund (Appropriated)

		FY 2023 Actuals	FY 2024 Expenditure Plan	FY 2025 Funding Issue	FY 2025 Total Request
Progran	 n:				
HIA-1-0	Arizona Historical Society	21.8	-	-	_
	Historical Society Preservation/Restoration Fund (Appropriated) Summary Total:	21.8	-	-	-
	Expenditure Categories				
	FTE	-	-	-	-
	Personal Services	-	-	-	-
	Employee Related Expenditures	-	-	-	-
	Subtotal Personal Services and ERE	-	-	-	-
	Professional & Outside Services	3.5	-	-	-
	Travel In-State	0.5	-	-	-
	Travel Out-Of-State	-	-	-	-
	Aid To Organizations & Individuals	-	-	-	-
	Other Operating Expenditures	17.9	-	-	-
	Non-Capital Equipment	-	-	-	-
	Expenditure Categories Total:	21.8	<u> </u>	<u> </u>	-

Agency:		Arizona Historical Society
Fund:	HI2900	Permanent AZ Historical Society Revolving Fund (Appropriated)

		FY 2023 Actuals	FY 2024 Expenditure Plan	FY 2025 Funding Issue	FY 2025 Total Request
Progran	n:				
HIA-1-0	Arizona Historical Society	263.0	-	1,449.2	1,449.2
	Permanent AZ Historical Society Revolving Fund (Appropriated) Summary Total:	263.0	-	1,449.2	1,449.2
	Expenditure Categories				
	FTE	-	-	-	-
	Personal Services	-	-	-	-
	Employee Related Expenditures	108.2	-	-	-
	Subtotal Personal Services and ERE	108.2	-	-	-
	Professional & Outside Services	28.6	-	-	-
	Travel In-State	9.4	-	-	-
	Travel Out-Of-State	-	-	-	-
	Aid To Organizations & Individuals	-	-	-	-
	Other Operating Expenditures	116.9	-	1,449.2	1,449.2
	Non-Capital Equipment	-	-	-	-
	Expenditure Categories Total:	263.0		1,449.2	1,449.2

Agency:		Arizona Historical Society	
Fund:	HI2900	Permanent AZ Historical Society Revolving Fund (Non-Appropriated)	

		FY 2023 Actuals	FY 2024 Expenditure Plan	FY 2025 Funding Issue	FY 2025 Total Request
Progran	n:				
HIA-1-0	Arizona Historical Society	296.3	-	-	-
	Permanent AZ Historical Society Revolving Fund (Non-Appropriated) Summary Total:	296.3	-	-	-
	Expenditure Categories				
	FTE	10.0	-	-	-
	Personal Services	296.3	-	-	-
	Employee Related Expenditures	-	-	-	-
	Subtotal Personal Services and ERE	296.3	-	-	-
	Professional & Outside Services	-	-	-	-
	Travel In-State	-	-	-	-
	Travel Out-Of-State	-	-	-	-
	Aid To Organizations & Individuals	-	-	-	-
	Other Operating Expenditures	-	-	-	-
	Non-Capital Equipment	-	-	-	-
	Expenditure Categories Total:	296.3			-

	FY 2023 Actuals	FY 2024 Expenditure Plan	FY 2025 Funding Issue	FY 2025 Total Request
Program: HIA-1-0 Arizona Historical Soc	eiety			
Expenditure Categories				
FTE	50.9	50.9	-	50.9
Personal Services	1,931.9	1,420.8	_	1,420.8
Employee Related Expenditures	797.2	626.0	_	626.0
Subtotal Personal Services and ERE	2,729.1	2,046.8		2,046.8
Professional & Outside Services	81.3	· · · · · · · · · · · · · · · · · · ·	-	<u> </u>
Travel In-State	27.9	-	-	-
Travel Out-Of-State	4.7	-	-	-
Aid To Organizations & Individuals	44.1	-	-	-
Other Operating Expenditures	1,327.7	2,517.2	1,449.2	3,966.4
Non-Capital Equipment	19.4	-	-	-
Expenditure Categories Total:	4,234.3	4,564.0	1,449.2	6,013.2
Fund Source				
Appropriated Funds				
General Fund (Appropriated)	3,208.1	3,045.8	-	3,045.8
Federal Grants Fund (Appropriated)	38.1	-	-	-
Donations Fund (Appropriated)	311.1	-	-	-
Historical Society Preservation/Restoration Fund (Appropriated)	21.8	-	-	-
Permanent AZ Historical Society Revolving Fund (Appropriated)	263.0	-	1,449.2	1,449.2
Appropriated Funds Total:	3,842.2	3,045.8	1,449.2	4,495.0
Non-Appropriated Funds				
Federal Grants Fund (Non-Appropriated)	21.9	30.0	-	30.0
Donations Fund (Non-Appropriated)	73.9	1,488.2	_	1,488.2
Permanent AZ Historical Society Revolving Fund (Non-Appropriated)	296.3	-	-	-, .55.2
Non-Appropriated Funds Total:	392.1	1,518.2	-	1,518.2
Arizona Historical Society Total:	4,234.3	4,564.0	1,449.2	6,013.2

Agency: Arizona Historic	al Society			
	FY 2023 Actuals	FY 2024 Expenditure Plan	FY 2025 Funding Issue	FY 2025 Total Request
Program: HIA-1-0 Arizona Historic	al Society			
Sub Program: HIA-1-1 Arizona Historic	al Society			
FTE	50.9	50.9	-	50.9
Personal Services	1,931.9	1,420.8	_	1,420.8
Employee Related Expenditures	797.2	626.0	-	626.0
Subtotal Personal Services and ERE	2,729.1	2,046.8		2,046.8
Professional & Outside Services	81.3	-	-	-
Travel In-State	27.9	-	-	-
Travel Out-Of-State	4.7	-	-	-
Aid To Organizations & Individuals	44.1	-	-	-
Other Operating Expenditures	1,327.7	1,892.3	1,449.2	3,341.5
Non-Capital Equipment	19.4	-	-	-
Expenditure Categories Total	4,234.3	3,939.1	1,449.2	5,388.3
Fund Source				
Appropriated Funds				
General Fund (Appropriated)	3,208.1	2,420.9	-	2,420.9
Federal Grants Fund (Appropriated)	38.1	-	-	-
Donations Fund (Appropriated)	311.1	-	-	-
Historical Society Preservation/Restoration Fund (Appropriated)	21.8	-	-	-
Permanent AZ Historical Society Revolving Fund (Appropriated)	263.0	-	1,449.2	1,449.2
Appropriated Funds Total	: 3,842.2	2,420.9	1,449.2	3,870.1
Non-Appropriated Funds				
Federal Grants Fund (Non-Appropriated)	21.9	30.0	-	30.0
Donations Fund (Non-Appropriated)	73.9	1,488.2	-	1,488.2
Permanent AZ Historical Society Revolving Fund (Non-Appropriated)	296.3	- -	-	-
Non-Appropriated Funds Total	: 392.1	1,518.2	-	1,518.2
Arizona Historical Society Total	: 4,234.3	3,939.1	1,449.2	5,388.3

**Expenditure Categories** 

**Sub Program:** HIA-1-2 SLI Field Services and Grants

	FY 2023 Actuals	FY 2024 Expenditure Plan	FY 2025 Funding Issue	FY 2029 Total Reques
Program: HIA-1-0 Arizona Historical Soc	iety			
Sub Program: HIA-1-2 SLI Field Services and	Grants			
FTE	-	-	-	
Personal Services	-	-	-	
Employee Related Expenditures	-	-	-	
Subtotal Personal Services and ERE	-	-	-	
Professional & Outside Services	-	-	-	
Travel In-State	-	-	-	
Travel Out-Of-State	-	-	-	
Aid To Organizations & Individuals	-	-	-	
Other Operating Expenditures	-	65.4	-	65.
Non-Capital Equipment	-	-	-	
Expenditure Categories Total:		65.4	-	65.
Fund Source				
Appropriated Funds				
General Fund (Appropriated)	-	65.4	-	65.
Appropriated Funds Total:	-	65.4	-	65.
Arizona Historical Society Total:	-	65.4	-	65.
Sub Program: HIA-1-3 SLI Papago Park Muse	um			
Expenditure Categories				
FTE	-	-	-	
Personal Services	-	-	-	
Employee Related Expenditures	-	-	-	
Subtotal Personal Services and ERE	-	-	-	
Professional & Outside Services	-	-	-	
Fravel In-State	-	-	-	
Fravel Out-Of-State	-	-	-	
Aid To Organizations & Individuals	-	-	-	
Other Operating Expenditures	-	559.5	-	559
Non-Capital Equipment	-	_	_	

Agency: Arizona Historica		Arizona Historical Soci	ety			
			FY 2023 Actuals	FY 2024 Expenditure Plan	FY 2025 Funding Issue	FY 2025 Total Request
Program:	HIA-1-0	Arizona Historical Soci	ety			
Sub Program:	HIA-1-3	SLI Papago Park Museu	um			
	Expendit	ure Categories Total:	-	559.5	-	559.5
Fund Source Appropriated Fu						
General Fund (Appropriated)		-	559.5	-	559.5	
	Appro	priated Funds Total:	-	559.5	-	559.5
A	Arizona His	torical Society Total:	-	559.5	-	559.5

Agency: Arizona Historical Sc	ociety			
_	FY 2023 Actuals	FY 2024 Expenditure Plan	FY 2025 Funding Issue	FY 2025 Total Request
Program: HIA-1-0 Arizona Historical Sc	ociety			
Fund: AA1000 General Fund				
Appropriated				
Personal Services	1,539.8	1,420.8	-	1,420.8
Employee Related Expenditures	656.3	626.0	-	626.0
Subtotal Personal Services and ERE	2,196.1	2,046.8		2,046.8
Professional & Outside Services	3.5	<u> </u>	-	
Travel In-State	5.4	-	-	
Travel Out-Of-State	1.8	-	-	
Aid To Organizations & Individuals	40.4	-	-	
Other Operating Expenditures	960.4	999.0	-	999.0
Non-Capital Equipment	0.6	-	-	
Expenditure Categories Total:	3,208.1	3,045.8		3,045.8
General Fund Total:	2 200 4	0.045.0		0.045
_	3,208.1	3,045.8	<u> </u>	3,045.
Fund: HI2000 Federal Grants Fund	<u> </u>	3,045.8		3,045.
Fund: HI2000 Federal Grants Fund Appropriated	<u> </u>	3,045.8		3,045.
Fund: HI2000 Federal Grants Fund  Appropriated  Personal Services	_	-	-	3,045.
Fund: HI2000 Federal Grants Fund  Appropriated  Personal Services  Employee Related Expenditures	8.3		- -	3,045.
Fund: HI2000 Federal Grants Fund  Appropriated  Personal Services  Employee Related Expenditures  Subtotal Personal Services and ERE	8.3 8.3		- - - -	3,045.
Fund: HI2000 Federal Grants Fund  Appropriated  Personal Services  Employee Related Expenditures  Subtotal Personal Services and ERE  Professional & Outside Services	8.3		- - - -	3,045.
Fund: HI2000 Federal Grants Fund  Appropriated  Personal Services  Employee Related Expenditures  Subtotal Personal Services and ERE  Professional & Outside Services  Travel In-State	8.3 8.3		- - - - - -	3,045.
Fund: HI2000 Federal Grants Fund  Appropriated  Personal Services  Employee Related Expenditures  Subtotal Personal Services and ERE  Professional & Outside Services  Travel In-State  Travel Out-Of-State	8.3 8.3		- - - - - - -	3,045.
Fund: HI2000 Federal Grants Fund  Appropriated  Personal Services  Employee Related Expenditures  Subtotal Personal Services and ERE  Professional & Outside Services  Travel In-State  Travel Out-Of-State  Aid To Organizations & Individuals	8.3 8.3 3.1		- - - - - - -	3,045.
Fund: HI2000 Federal Grants Fund  Appropriated  Personal Services  Employee Related Expenditures  Subtotal Personal Services and ERE  Professional & Outside Services  Travel In-State  Travel Out-Of-State  Aid To Organizations & Individuals  Other Operating Expenditures	8.3 8.3 3.1 - - 23.7		- - - - - - - -	3,045.
Fund: HI2000 Federal Grants Fund  Appropriated  Personal Services  Employee Related Expenditures  Subtotal Personal Services and ERE  Professional & Outside Services  Travel In-State  Travel Out-Of-State  Aid To Organizations & Individuals	8.3 8.3 3.1		- - - - - - - - - -	3,045.
Fund: HI2000 Federal Grants Fund  Appropriated  Personal Services  Employee Related Expenditures  Subtotal Personal Services and ERE  Professional & Outside Services  Travel In-State  Travel Out-Of-State  Aid To Organizations & Individuals  Other Operating Expenditures	8.3 8.3 3.1 - - 23.7		- - - - - - - - - - -	3,045.
Appropriated  Personal Services Employee Related Expenditures Subtotal Personal Services and ERE Professional & Outside Services Travel In-State Travel Out-Of-State Aid To Organizations & Individuals Other Operating Expenditures Non-Capital Equipment	8.3 8.3 3.1 - - 23.7 3.0		- - - - - - - - - -	3,045.
Appropriated  Personal Services Employee Related Expenditures Subtotal Personal Services and ERE Professional & Outside Services Travel In-State Travel Out-Of-State Aid To Organizations & Individuals Other Operating Expenditures Non-Capital Equipment  Expenditure Categories Total:	8.3 8.3 3.1 - - 23.7 3.0		- - - - - - - - -	3,045.
Appropriated  Personal Services Employee Related Expenditures Subtotal Personal Services and ERE Professional & Outside Services Travel In-State Travel Out-Of-State Aid To Organizations & Individuals Other Operating Expenditures Non-Capital Equipment  Expenditure Categories Total:  Non-Appropriated	- 8.3 8.3 3.1 - - 23.7 3.0	3,045.8		3,045.

PBU Individual

All dollars are presented in thousands (not FTE)

Date Printed:

9/1/2023 7:14:31 AM

Agency:		Arizona Historical So	ciety			
			FY 2023 Actuals	FY 2024 Expenditure Plan	FY 2025 Funding Issue	FY 2025 Total Request
Program:	HIA-1-0	Arizona Historical So	ciety			
Fund:	HI2000	Federal Grants Fund				
Professional &	Outside Servi	ices	-	-	-	-
Travel In-State	<b>;</b>		-	-	-	-
Travel Out-Of-	State		-	-	-	-
Aid To Organiz	zations & Indiv	viduals	-	-	-	-
Other Operating Expenditures		es	-	30.0	-	30.0
Non-Capital Ed	quipment		-	-	-	-
	Expendit	ure Categories Total:	21.9	30.0		30.0
	Federa	al Grants Fund Total:	60.1	30.0		30.0
Fund:	HI2025	Donations Fund				
Appropriat	ed					
Personal Servi	ices		-	-	-	-
Employee Rela	-		24.5		<u>-</u>	
Subtotal Pers			24.5		<u> </u>	-
Professional &		ices	42.6	-	-	-
Travel In-State			12.8	-	-	-
Travel Out-Of-			2.9	-	-	-
Aid To Organiz			3.8	-	-	-
Other Operating		es	208.9	-	-	-
Non-Capital Ed	quipment		15.7	-	-	-
	Expendit	ure Categories Total:	311.1	-	-	-
Non-Appro	priated					
Personal Servi	ces		73.9	-	-	-
Employee Rela	ated Expenditu	ures	-	-	-	-
Subtotal Pers			73.9			-
Professional &	Outside Servi	ices	-	-	-	-
						_
rravei in-State	7		-	-	-	
Travel In-State Travel Out-Of-			-	-	- -	<u>-</u>

Agency:		Arizona Historical Soc	iety			
			FY 2023 Actuals	FY 2024 Expenditure Plan	FY 2025 Funding Issue	FY 2025 Total Request
Program:	HIA-1-0	Arizona Historical Soc	iety			
Fund:	HI2025	Donations Fund				
Other Operatin	g Expenditure	es	-	1,488.2	-	1,488.2
Non-Capital Ed	quipment		-	-	-	-
	Expendit	ure Categories Total:	73.9	1,488.2		1,488.2
	D	onations Fund Total:	385.0	1,488.2		1,488.2
				.,		., 10012
Fund:	HI2125	Historical Society Pres	servation/Restor	ation Fund		
Appropriat	ed					
Personal Servi	ces		-	-	-	-
Employee Rela	ated Expenditu	ures	-	-	-	-
Subtotal Pers	onal Services	s and ERE	-	-	-	-
Professional &	Outside Serv	ices	3.5	-	-	-
Travel In-State	:		0.5	-	-	-
Travel Out-Of-	State		-	-	-	-
Aid To Organiz	ations & Indiv	riduals	-	-	-	-
Other Operatin	g Expenditure	es	17.9	-	-	-
Non-Capital Ed	quipment		-	-	-	-
	Expendit	ure Categories Total:	21.8			
Historical	Society Pres	servation/Restoration	04.0			
		Fund Total:	21.8			-
Fund:	HI2900	Permanent AZ Historio	cal Society Revo	lving Fund		
Appropriat	ed	1				
Personal Servi			_	_	_	_
		ıres	108.2	<u>-</u>	<u>-</u>	_
Employee Related Expenditures  Subtotal Personal Services and ERE			108.2			-
Professional &			28.6			
Travel In-State			9.4	-	_	-
			-	_	_	-
Travel Out-Of-State						

Agency: Arizona H	istorical Society			
	FY 2023 Actuals	FY 2024 Expenditure Plan	FY 2025 Funding Issue	FY 2025 Total Request
Program: HIA-1-0 Arizona H	istorical Society			
Fund: HI2900 Permanen	t AZ Historical Society Re	volving Fund		
Other Operating Expenditures	116.9	-	1,449.2	1,449.2
Non-Capital Equipment	-	-	-	-
Expenditure Categorie	s Total: 263.0		1,449.2	1,449.2
Non-Appropriated				
Personal Services	296.3	_	_	-
Employee Related Expenditures	-	-	-	_
Subtotal Personal Services and ERE	296.3		-	-
Professional & Outside Services	-		-	-
Travel In-State	-	-	-	-
Travel Out-Of-State	-	-	-	-
Aid To Organizations & Individuals	-	<del>-</del>	-	_
Other Operating Expenditures	-	-	-	-
Non-Capital Equipment	-	-	-	-
Expenditure Categorie	s Total: 296.3			-
Permanent AZ Historical Society Re Fun	volving 559.3	-	1,449.2	1,449.2
Program Total for Select	Funds: 4,234.3	4,564.0	1,449.2	6,013.2
Sub Program: HIA-1-1 Arizona H	istorical Society			
Fund: AA1000 General F	und			
Appropriated				
Personal Services	1,539.8	1,420.8	_	1,420.8
Employee Related Expenditures	656.3	626.0	_	626.0
Subtotal Personal Services and ERE	2,196.1	2,046.8		2,046.8
Professional & Outside Services	3.5			
Travel In-State	5.4	-	-	-
Travel Out-Of-State	1.8	-	-	-
	40.4			

Agency:		Arizona Historical Soc	сіету			
			FY 2023 Actuals	FY 2024 Expenditure Plan	FY 2025 Funding Issue	FY 2028 Total Reques
Program:	HIA-1-0	Arizona Historical Soc	eiety			
Sub Progra	m: HIA-1-1	Arizona Historical Soc	eiety			
Fund:	AA1000	General Fund				
Other Operati	ing Expenditure	es	960.4	374.1	-	374.
Non-Capital E	Equipment		0.6	-	-	
	Expendit	ure Categories Total:	3,208.1	2,420.9	-	2,420.9
		General Fund Total:	3,208.1	2,420.9		2,420.
Fund:	HI2000	Federal Grants Fund				
Appropria	ıted	1				
Personal Serv			_	-	-	
Employee Re	lated Expenditu	ıres	8.3	_	_	
Subtotal Pers	sonal Services	and ERE	8.3	-	-	
Professional 8	& Outside Serv	ices	3.1	-	-	
Travel In-Stat	e		-	-	-	
Travel Out-Of	f-State		-	-	-	
Aid To Organi	izations & Indiv	iduals	-	-	-	
Other Operati	ing Expenditure	es	23.7	-	-	
Non-Capital E	Equipment		3.0	-	-	
	Expendit	ure Categories Total:	38.1	-		
Non-Appr	opriated					
Personal Serv	vices		21.9	-	-	
Employee Re	lated Expenditu	ıres	-	-	-	
Subtotal Pers	sonal Services	and ERE	21.9	-		
Professional &	& Outside Serv	ices	-	<del>-</del>	-	
Travel In-Stat	e		-	-	-	
Travel Out-Of	f-State		-	-	-	
Aid To Organi	izations & Indiv	iduals	-	-	-	
Other Operati	ing Expenditure	es	-	30.0	-	30.0
Non-Capital E	Equipment		-	_	-	

Agency:		Arizona Historical Soc	iety			
			FY 2023 Actuals	FY 2024 Expenditure Plan	FY 2025 Funding Issue	FY 2025 Total Request
Program:	HIA-1-0	Arizona Historical Soc	iety			
Sub Program	: HIA-1-1	Arizona Historical Soc	iety			
Fund:	HI2000	Federal Grants Fund				
	Expendit	ure Categories Total:	21.9	30.0	-	30.0
	Feder	al Grants Fund Total:	60.1	30.0		30.0
Fund:	HI2025	Donations Fund				
Appropriate	d					
Personal Servic	es		_	-	_	-
Employee Relat	ed Expendit	ures	24.5	-	-	-
Subtotal Perso	nal Services	s and ERE	24.5	-	-	-
Professional & 0	Outside Serv	rices	42.6	-	-	-
Travel In-State			12.8	-	-	-
Travel Out-Of-S	tate		2.9	-	-	-
Aid To Organiza	ations & Indiv	viduals	3.8	-	-	-
Other Operating	Expenditure	es	208.9	-	-	-
Non-Capital Equ	uipment		15.7	-	-	-
	Expendit	ure Categories Total:	311.1	-	-	-
Non-Approp	oriated					
Personal Servic	es		73.9	-	-	-
Employee Relat	ed Expendit	ures	-	-	-	-
Subtotal Perso	nal Services	s and ERE	73.9	-	-	-
Professional & 0	Outside Serv	rices	-	-	-	-
Travel In-State			-	-	-	-
Travel Out-Of-S	tate		-	-	-	-
Aid To Organizations & Individuals			-	-	-	-
Other Operating	Expenditure	es	-	1,488.2	-	1,488.2
Non-Capital Equ	uipment		-	-	-	-
	Expendit	ture Categories Total:	73.9	1,488.2	-	1,488.2
	D	onations Fund Total:	385.0	1,488.2		1,488.2

Agency:		Arizona Historical Soc	ciety			
			FY 2023 Actuals	FY 2024 Expenditure Plan	FY 2025 Funding Issue	FY 2025 Total Request
Program:	HIA-1-0	Arizona Historical Soc	ciety			
Sub Program:	HIA-1-1	Arizona Historical Soc	ciety			
Fund:	HI2025	Donations Fund				
Fund:	HI2125	Historical Society Pre	servation/Restor	ation Fund		
Appropriated						
Personal Services	5		-	-	-	_
Employee Related	d Expenditu	ıres	-	-	-	_
Subtotal Persona	=		-	-	_	-
Professional & Ou	ıtside Servi	ices	3.5	-	-	-
Travel In-State			0.5	-	-	-
Travel Out-Of-Sta	te		-	-	-	-
Aid To Organization	ons & Indiv	iduals	-	-	-	-
Other Operating E	Expenditure	es	17.9	-	-	-
Non-Capital Equip	oment		-	-	-	-
	Expendit	ure Categories Total:	21.8		-	-
Historical So	ciety Pres	servation/Restoration Fund Total:	21.8	-	-	-
Fund:	HI2900	Permanent AZ Histori	cal Society Revo	lving Fund		
Appropriated						
Personal Services	<b>S</b>		-	-	-	-
Employee Related	d Expenditu	ıres	108.2	-	-	-
Subtotal Persona	al Services	and ERE	108.2	-	-	-
Professional & Ou	ıtside Servi	ices	28.6	-	-	-
Travel In-State			9.4	-	-	-
Travel Out-Of-State			-	-	-	-
Aid To Organizations & Individuals		iduals	-	-	-	-
Other Operating E	Expenditure	es	116.9	-	1,449.2	1,449.2
Non-Capital Equip	oment		-	-	-	-

Agency:	Arizona Historical So	ciety			
		FY 2023 Actuals	FY 2024 Expenditure Plan	FY 2025 Funding Issue	FY 2029 Total Reques
Program: HIA-	1-0 Arizona Historical So	ciety			
Sub Program: HIA-	1-1 Arizona Historical So	ciety			
Fund: HI29	00 Permanent AZ Histor	ical Society Revo	lving Fund		
Non-Appropriated Personal Services		296.3			
Employee Related Expe	andituras	290.3	-	-	
Subtotal Personal Ser		296.3	<u>-</u> _	<u>-</u> _	
Professional & Outside					
Travel In-State	23.11000	<u>-</u>	- -	<u>-</u>	
Travel Out-Of-State		<u>-</u>	_	_	
Aid To Organizations &	Individuals	<u>-</u>	_	_	
Other Operating Expend		_	-	_	
Non-Capital Equipment		_	-	_	
, 1					
Expe	enditure Categories Total:	296.3	-	-	
Permanent AZ His	storical Society Revolving Fund Total:	559.3	-	1,449.2	1,449
Sub Progra	m Total for Select Funds:	4,234.3	3,939.1	1,449.2	5,388
Sub Program: HIA-		d Grants			
Fund: AA10 Appropriated	000 General Fund				
Personal Services		_	<u>-</u>	<u>-</u>	
Employee Related Expe	enditures	_	_	<u>-</u>	
Subtotal Personal Ser					
Professional & Outside	<del>-</del>	-	-	-	
Travel In-State		-	-	-	
Travel Out-Of-State		-	-	-	
Aid To Organizations &	Individuals	-	-	-	
Other Operating Expend	ditures	-	65.4	-	65.
Non-Capital Equipment		-	-	-	
Expe	enditure Categories Total:		65.4		65.
		DPLI Individual			

PBU Individual

All dollars are presented in thousands (not FTE)

Date Printed:

9/1/2023 7:14:31 AM

Agency:		Arizona Historical	Society			
			FY 2023 Actuals	FY 2024 Expenditure Plan	FY 2025 Funding Issue	FY 2025 Total Request
Program:	HIA-1-0	Arizona Historical	Society			
Sub Program:	HIA-1-2	SLI Field Services	and Grants			
Fund:	AA1000	General Fund				
		General Fund Total:		65.4		65.4
Sub I	Program To	otal for Select Funds:		65.4		65.4
Sub Program:	HIA-1-3	SLI Papago Park M	useum			
Fund:	AA1000	General Fund				
Appropriated	d					
Personal Service	es		-	-	-	-
Employee Relate	ed Expenditu	ıres	-	-	-	-
Subtotal Person	nal Services	and ERE	-	-	-	-
Professional & O	utside Servi	ices	-	-	-	-
Travel In-State			_	-	-	-
Travel Out-Of-State						
Traver Out-OI-St	ate		-	-	-	-
		iduals	- -	-	-	-
Aid To Organizat	tions & Indiv		- - -	- - 559.5	- - -	- - 559.5
Aid To Organizat Other Operating	tions & Indiv Expenditure		- - -	- - 559.5 -	- - -	- - 559.5 -
Aid To Organizat Other Operating	tions & Indiv Expenditure ipment		- - - -	559.5 -	- - - -	559.5 559.5
Aid To Organizat Other Operating Non-Capital Equi	tions & Indiv Expenditure ipment	es -	- - - - -	-	- - - -	

### **Program Summary of Expenditure and Budget Request**

Agency: Arizona Historical Society

Program: Arizona Historical Society

HIA-1-2 S HIA-1-3 S  Expendit  FTE F  6000 P 6100 E S 6200 P	Arizona Historical Society		Plan	Funding Issue	Total Request
Expendit  FTE F  6000 P 6100 E	•	4,234.3	3,939.1	1,449.2	5,388.3
Expendit  FTE F  6000 P 6100 E S 6200 P	SLI Field Services and Grants	-	65.4	-	65.4
Expendit  FTE F  6000 P  6100 E  \$  6200 P	SLI Papago Park Museum	-	559.5	-	559.5
FTE F  6000 P  6100 E  S  6200 P	Arizona Historical Society Summary Total:	4,234.3	4,564.0	1,449.2	6,013.2
6000 Pe 6100 E S 6200 Pe	ture Categories				
6100 E S 6200 P	TE	50.9	50.9	-	50.9
6200 P	Personal Services	1,931.9	1,420.8	-	1,420.8
6200 P	Employee Related Expenditures	797.2	626.0	-	626.0
	Subtotal Personal Services and ERE	2,729.1	2,046.8	-	2,046.8
	Professional & Outside Services	81.3	-	-	-
6500 Ti	ravel In-State	27.9	-	-	-
6600 Ti	ravel Out-Of-State	4.7	-	-	-
6800 A	Aid To Organizations & Individuals	44.1	-	-	-
7000 O	Other Operating Expenditures	1,327.7	2,517.2	1,449.2	3,966.4
8500 N	Non-Capital Equipment	19.4	-	-	-
	Expenditure Categories Total:	4,234.3	4,564.0	1,449.2	6,013.2
Fund Sou					
	General Fund (Appropriated)	3,208.1	3,045.8	-	3,045.8
	Federal Grants Fund (Appropriated)	38.1	-	-	-
	Oonations Fund (Appropriated)	311.1	-	-	-
	Historical Society Preservation/Restoration Fund (Appropriated)	21.8	-	-	-
	Permanent AZ Historical Society Revolving Fund (Appropriated)	263.0	_	1,449.2	1,449.2
Non-Approp	Appropriated Funds Total: priated Funds	3,842.2	3,045.8	1,449.2	4,495.0
HI2000 F	Federal Grants Fund (Non-Appropriated)	21.9	30.0	-	30.0
HI2025 D	Oonations Fund (Non-Appropriated)	73.9	1,488.2	-	1,488.2
	Permanent AZ Historical Society Revolving Fund (Non-Appropriated)	296.3	-	-	-
	Non-Appropriated Funds Total:	392.1	1,518.2		1,518.2
	Arizona Historical Society Summary Total:	4,234.3	4,564.0	1,449.2	6,013.2

### **Program Summary of Expenditure and Budget Request**

Agency:	Arizona Historical Society	

Agency:		Arizona Historical Society
Program		Arizona Historical Society
Fund:	AA1000	General Fund (Appropriated)

Progr	ram Expenditures	FY 2023 Actuals	FY 2024 Expenditure Plan	FY 2025 Funding Issue	FY 2025 Total Request
HIA-1-1	Arizona Historical Society	3,208.1	2,420.9	-	2,420.9
HIA-1-2	SLI Field Services and Grants	-	65.4	-	65.4
HIA-1-3	SLI Papago Park Museum	-	559.5	-	559.5
	General Fund (Appropriated) Summary Total:	3,208.1	3,045.8	-	3,045.8
Appro	opriated Funding				
6000	Personal Services	1,539.8	1,420.8	-	1,420.8
6100	Employee Related Expenditures	656.3	626.0	-	626.0
	Subtotal Personal Services and ERE	2,196.1	2,046.8	-	2,046.8
6200	Professional & Outside Services	3.5	-	-	-
6500	Travel In-State	5.4	-	-	-
6600	Travel Out-Of-State	1.8	-	-	-
6800	Aid To Organizations & Individuals	40.4	-	-	-
7000	Other Operating Expenditures	960.4	999.0	-	999.0
8500	Non-Capital Equipment	0.6	-	-	-
	Expenditure Categories Total:	3,208.1	3,045.8		3,045.8
	Fund AA1000 - A Total:	3,208.1	3.045.8	_	3.045.8

Agency:		Arizona Historical Society
Program		Arizona Historical Society
Fund:	HI2000	Federal Grants Fund (Appropriated)

Progi	ram Expenditures	FY 2023 Actuals	FY 2024 Expenditure Plan	FY 2025 Funding Issue	FY 2025 Total Request
HIA-1-1	Arizona Historical Society	38.1	-	<u>-</u>	-
	Federal Grants Fund (Appropriated) Summary Total:	38.1	-	-	-
Appr	opriated Funding				
6000	Personal Services	-	-	-	-
6100	Employee Related Expenditures	8.3	-	-	-
	Subtotal Personal Services and ERE	8.3	-	-	-
6200	Professional & Outside Services	3.1	-	-	-
6500	Travel In-State	-	-	-	-
6600	Travel Out-Of-State	-	-	-	-
6800	Aid To Organizations & Individuals	-	-	-	-
7000	Other Operating Expenditures	23.7	-	-	-
8500	Non-Capital Equipment	3.0	-	-	-
	Expenditure Categories Total:	38.1	<u> </u>	<u> </u>	-
	Fund HI2000 - A Total:	38.1	-	-	_

Agency:		Arizona Historical Society
Program	:	Arizona Historical Society
Fund:	HI2000	Federal Grants Fund (Non-Appropriated)

Progr	am Expenditures	FY 2023 Actuals	FY 2024 Expenditure Plan	FY 2025 Funding Issue	FY 2025 Total Request
HIA-1-1	Arizona Historical Society	21.9	30.0	-	30.0
	Federal Grants Fund (Non-Appropriated) Summary Total:	21.9	30.0	-	30.0
Non-A	Appropriated Funding				
6000	Personal Services	21.9	-	-	-
6100	Employee Related Expenditures	-	-	-	-
	Subtotal Personal Services and ERE	21.9	-	-	-
6200	Professional & Outside Services	-	-	-	-
6500	Travel In-State	-	-	-	-
6600	Travel Out-Of-State	-	-	-	-
6800	Aid To Organizations & Individuals	-	-	-	-
7000	Other Operating Expenditures	-	30.0	-	30.0
8500	Non-Capital Equipment	-	-	-	-
	Expenditure Categories Total:	21.9	30.0		30.0
	Fund HI2000 - N Total:	21.9	30.0	-	30.0

Agency:		Arizona Historical Society	
Program	:	Arizona Historical Society	
Fund:	HI2025	Donations Fund (Appropriated)	

Progr	ram Expenditures	FY 2023 Actuals	FY 2024 Expenditure Plan	FY 2025 Funding Issue	FY 2025 Total Request
HIA-1-1	Arizona Historical Society	311.1	-	-	-
D	Oonations Fund (Appropriated) Summary Total:	311.1		-	-
Appro	opriated Funding				
6000	Personal Services	-	-	-	-
6100	Employee Related Expenditures	24.5	-	-	-
	Subtotal Personal Services and ERE	24.5	-	-	-
6200	Professional & Outside Services	42.6	-	-	-
6500	Travel In-State	12.8	-	-	-
6600	Travel Out-Of-State	2.9	-	-	-
6800	Aid To Organizations & Individuals	3.8	-	-	-
7000	Other Operating Expenditures	208.9	-	-	-
8500	Non-Capital Equipment	15.7	-	-	-
	Expenditure Categories Total:	311.1			-
	Fund HI2025 - A Total:	311.1	<u>-</u>	<u>-</u>	_

Agency:		Arizona Historical Society	
Program	:	Arizona Historical Society	
Fund:	HI2025	Donations Fund (Non-Appropriated)	1

Progr	ram Expenditures	FY 2023 Actuals	FY 2024 Expenditure Plan	FY 2025 Funding Issue	FY 2025 Total Request
HIA-1-1	Arizona Historical Society	73.9	1,488.2	-	1,488.2
	Donations Fund (Non-Appropriated) Summary Total:	73.9	1,488.2	-	1,488.2
Non-A	Appropriated Funding				
6000	Personal Services	73.9	-	-	-
6100	Employee Related Expenditures	-	-	-	-
	Subtotal Personal Services and ERE	73.9	-	-	-
6200	Professional & Outside Services	_	-	-	-
6500	Travel In-State	-	-	-	-
6600	Travel Out-Of-State	-	-	-	-
6800	Aid To Organizations & Individuals	-	-	-	-
7000	Other Operating Expenditures	-	1,488.2	-	1,488.2
8500	Non-Capital Equipment	-	-	-	-
	Expenditure Categories Total:	73.9	1,488.2		1,488.2
	Fund HI2025 - N Total:	73.9	1,488.2	_	1,488.2

Agency:		Arizona Historical Society
Program	:	Arizona Historical Society
Fund:	HI2125	Historical Society Preservation/Restoration Fund (Appropriated)

Progr	ram Expenditures	FY 2023 Actuals	FY 2024 Expenditure Plan	FY 2025 Funding Issue	FY 2025 Total Request
HIA-1-1	Arizona Historical Society	21.8	-	-	-
His	storical Society Preservation/Restoration Fund (Appropriated) Summary Total:	21.8	-	-	-
Appro	opriated Funding				
6000	Personal Services	-	-	-	_
6100	Employee Related Expenditures	-	-	-	-
	Subtotal Personal Services and ERE	-	-	-	-
6200	Professional & Outside Services	3.5	-	-	_
6500	Travel In-State	0.5	-	-	-
6600	Travel Out-Of-State	-	-	-	-
6800	Aid To Organizations & Individuals	-	-	-	-
7000	Other Operating Expenditures	17.9	-	-	-
8500	Non-Capital Equipment	-	-	-	-
	Expenditure Categories Total:	21.8			-
	Fund HI2125 - A Total:	21.8	-	-	-

Agency:	Arizona Historical Society
Program:	Arizona Historical Society
Fund: HI2900	Permanent AZ Historical Society Revolving Fund (Appropriated)

Progr	ram Expenditures	FY 2023 Actuals	FY 2024 Expenditure Plan	FY 2025 Funding Issue	FY 2025 Total Request
HIA-1-1	Arizona Historical Society	263.0	-	1,449.2	1,449.2
Pe	rmanent AZ Historical Society Revolving Fund (Appropriated) Summary Total:	263.0	-	1,449.2	1,449.2
Appro	opriated Funding				
6000	Personal Services	-	-	-	-
6100	Employee Related Expenditures	108.2	-	-	-
	Subtotal Personal Services and ERE	108.2	-	-	-
6200	Professional & Outside Services	28.6	-	-	_
6500	Travel In-State	9.4	-	-	-
6600	Travel Out-Of-State	-	-	-	-
6800	Aid To Organizations & Individuals	-	-	-	-
7000	Other Operating Expenditures	116.9	-	1,449.2	1,449.2
8500	Non-Capital Equipment	-	-	-	-
	Expenditure Categories Total:	263.0		1,449.2	1,449.2
	Fund HI2900 - A Total:	263.0	-	1,449.2	1,449.2

Agency:	Arizona Historical Society	
Program:	Arizona Historical Society	
Fund: HI2900	Permanent AZ Historical Society Revolving Fund (Non-Appropriated)	$\overline{}$

Progr	ram Expenditures	FY 2023 Actuals	FY 2024 Expenditure Plan	FY 2025 Funding Issue	FY 2025 Total Request
HIA-1-1	Arizona Historical Society	296.3	-	-	-
Pe	rmanent AZ Historical Society Revolving Fund (Non-Appropriated) Summary Total:	296.3	-	-	-
Non-A	Appropriated Funding				
6000	Personal Services	296.3	-	-	-
6100	Employee Related Expenditures	-	-	-	-
	Subtotal Personal Services and ERE	296.3	-	-	-
6200	Professional & Outside Services	-	-	-	-
6500	Travel In-State	-	-	-	-
6600	Travel Out-Of-State	-	-	-	-
6800	Aid To Organizations & Individuals	-	-	-	-
7000	Other Operating Expenditures	-	-	-	-
8500	Non-Capital Equipment	-	-	-	-
	Expenditure Categories Total:	296.3			
	Fund HI2900 - N Total:	296.3	-	-	-
	Arizona Historical Society Total:	4,234.3	4,564.0	1,449.2	6,013.2

### **Program Expenditure Schedule**

		FY 2023 Actuals	FY 2024 Expenditure Plan	FY 2025 Funding Issue	FY 2025 Total Request
Prograi	m: HIA-1-0 Arizona Historical Society				
FTE					
	FTE	50.9	50.9	_	50.9
	Expenditure Category Total:		-	-	-
Fund	Source				
	riated Funds				
AA1000	General Fund (Appropriated)	39.7	50.9	_	50.9
771000	Appropriated Funds Total:	39.7	50.9		50.9
Non-App	propriated Funds				
HI2000	Federal Grants Fund (Non-Appropriated)	1.0	-	<u>-</u>	-
HI2025	Donations Fund (Non-Appropriated)	0.3	-	-	-
HI2900	Permanent AZ Historical Society Revolving Fund (Non-Appropriated)	10.0	-	-	-
	Non-Appropriated Funds Total:	11.3	-	-	
	Fund Source Total:	50.9	50.9	<u> </u>	50.9
Perso	nal Services				
	Personal Services	1,931.9	1,420.8	-	1,420.8
	Expenditure Category Total:	1,931.9	1,420.8	-	1,420.8
Fund	Source				
Appropr	riated Funds				
AA1000	General Fund (Appropriated)	1,539.8	1,420.8	-	1,420.8
	Appropriated Funds Total:	1,539.8	1,420.8	-	1,420.8
Non-Ap <sub>l</sub>	propriated Funds	-			
HI2000	Federal Grants Fund (Non-Appropriated)	21.9	-	-	-
HI2025	Donations Fund (Non-Appropriated)	73.9	-	-	-
HI2900	Permanent AZ Historical Society Revolving Fund (Non-Appropriated)	296.3	<u> </u>	<u>-</u>	-
	Non-Appropriated Funds Total:	392.1		<u> </u>	
	Fund Source Total:	1,931.9	1,420.8		1,420.8
Emplo	oyee Related Expenditures				
	Employee Related Expenses	-	626.0	-	626.0
	FICA Taxes	141.4	-	-	-
	Medical Insurance	387.0	-	-	-

Operating Schedules

All dollars are presented in thousands (not FTE)

Date Printed:

9/1/2023 7:14:31 AM

### **Program Expenditure Schedule**

Agency	Arizona Historical Society				
		FY 2023 Actuals	FY 2024 Expenditure Plan	FY 2025 Funding Issue	FY 2025 Total Request
Progran	m: HIA-1-0 Arizona Historical Society				
	Basic Life	0.3	-	_	-
	Long-Term Disability (ASRS)	2.3	-	-	-
	Unemployment Compensation & Other State' Taxes	0.4	-	-	-
	Dental Insurance	2.9	-	-	-
	Workers' Compensation	23.7	-	-	-
	Arizona State Retirement System	197.5	-	-	-
	Alternate Retirement Contributions – Reemployed Retirees	6.4	-	-	-
	Personnel Board Pro-Rata Charges	16.6	-	-	-
	Information Technology Pro Rata Charge	11.0	-	-	-
	Accumulated Sick Leave Fund Charge	7.7	<u> </u>	<u> </u>	-
	Expenditure Category Total:	797.2	626.0		626.0
	Source riated Funds				
AA1000	General Fund (Appropriated)	656.3	626.0	-	626.0
HI2000	Federal Grants Fund (Appropriated)	8.3	-	-	-
HI2025	Donations Fund (Appropriated)	24.5	-	-	-
HI2900	Permanent AZ Historical Society Revolving Fund (Appropriated)	108.2	<u>-</u>	<u>-</u>	-
	Appropriated Funds Total:	797.2	626.0	<u> </u>	626.0
	Fund Source Total:	797.2	626.0	<u> </u>	626.0
Profes	ssional & Outside Services				
	Attorney General Legal Services	0.7	-	-	-
	Temporary Agency Services	5.7	-	-	-
	Other Professional & Outside Services	75.0	-	-	-
	Expenditure Category Total:	81.3		-	-
Fund	Source				
Appropr	riated Funds				
AA1000	General Fund (Appropriated)	3.5	-	-	-
HI2000	Federal Grants Fund (Appropriated)	3.1	-	-	-
HI2025	Donations Fund (Appropriated)	42.6	-	-	-
HI2125	Historical Society Preservation/Restoration Fund (Appropriated)	3.5	-	-	-

Operating Schedules

All dollars are presented in thousands (not FTE)

Date Printed:

9/1/2023 7:14:31 AM

		FY 2023 Actuals	FY 2024 Expenditure Plan	FY 2025 Funding Issue	FY 2025 Tota Request
Progran	m: HIA-1-0 Arizona Historical Society				
HI2900	Permanent AZ Historical Society Revolving Fund (Appropriated)	28.6	-	-	-
	Appropriated Funds Total:	81.3	-	-	
	Fund Source Total:	81.3	-	-	
Travel	I In-State				
	Travel In-State	-	-	-	
	Mileage - Private Vehicle	2.4	-	-	
	Car Rental In-State	4.1	-	-	
	Lodging	16.0	-	-	
	Meals with Overnight Stay	4.6	-	-	
	Meals without Overnight Stay	0.5	-	-	
	Other Miscellaneous In- State Travel	0.4	-	-	
	Expenditure Category Total:	27.9	-	-	
	Source				
	riated Funds				
AA1000	General Fund (Appropriated)	5.4	-	-	
HI2025	Donations Fund (Appropriated)	12.8	-	-	
HI2125	Historical Society Preservation/Restoration Fund (Appropriated)	0.5	-	-	
HI2900	Permanent AZ Historical Society Revolving Fund (Appropriated)	9.4	<u>-</u>	-	
	Appropriated Funds Total:	27.9			
	Fund Source Total:	27.9	<u> </u>		
Travel	l Out-Of-State				
	Travel Out of State	-	-	-	
	Airfare and Other Common Carrier Charges	1.5	-	-	
	Lodging Out-of-State	2.0	-	-	
	Meals with Overnight Stay	1.1	-	-	
	Other Miscellaneous Out-of- State Travel	0.2	-	-	
	Expenditure Category Total:	4.7	-	-	

**Fund Source** 

**Appropriated Funds** 

Agency	: Arizona Historical Society				
		FY 2023 Actuals	FY 2024 Expenditure Plan	FY 2025 Funding Issue	FY 2025 Total Request
Progran	n: HIA-1-0 Arizona Historical Society				
AA1000	General Fund (Appropriated)	1.8	-	-	-
HI2025	Donations Fund (Appropriated)	2.9	-	-	-
	Appropriated Funds Total:	4.7	-	-	-
	Fund Source Total:	4.7	-	-	-
Aid To	Organizations & Individuals				
	Aid to Organizations and Individuals	-	-	-	-
	Aid to Other Organizations	44.1	-	-	-
	Expenditure Category Total:	44.1	-	-	-
Fund	Source				
Appropr	iated Funds				
AA1000	General Fund (Appropriated)	40.4	-	-	-
HI2025	Donations Fund (Appropriated)	3.8	-	-	-
	Appropriated Funds Total:	44.1	<u> </u>	-	-
	Fund Source Total:	44.1	<u> </u>	<u> </u>	
Other	Operating Expenditures				
	Other Operating Expenses	-	2,517.2	1,449.2	3,966.4
	Risk Management Charges to State Agencies	237.6	-	-	-
	Internal Service Computer Processing, Hosting, Maintenance and Support Costs	19.0	-	-	-
	Other External Computer Processing, Hosting, Maintenance and Support Costs	4.5	-	-	-
	Charges Imposed Related to AFIS.	10.1	-	-	-
	External Telecommunications Charges	101.4	-	-	-
	Electricity	279.4	-	-	-
	Sanitation Waste Disposal	8.6	-	-	-
	Water	42.2	-	-	-
	Gas & Fuel Oil for Buildings	32.6	-	-	-
	Rental of Other Machinery & Equipment	8.7	-	-	-
	Miscellaneous Rent	12.6	-	-	-
	Late Charges on Overdue Payments	0.2	-	-	-
	Repair & Maintenance - Buildings	80.0	-	-	-
	Repair & Maintenance - Vehicles	21.9	-	-	-

Agency	r:	Arizona Historical Society				
			FY 2023 Actuals	FY 2024 Expenditure Plan	FY 2025 Funding Issue	FY 2025 Total Request
Progran	n: HIA-1-0	Arizona Historical Society				
	Repair & Maintena Computer Equipm		13.9	-	-	-
	Repair & Maintena	ance - Other Equipment	8.0	-	-	-
	Repair & Maintena	ance - Other	157.5	-	-	-
	Software Support, Licensing	Maintenance Short-term	28.6	-	-	-
	Office Supplies		18.7	-	-	-
	Computer Supplie	S	0.0	-	-	-
	Housekeeping Su	pplies	7.9	-	-	-
		ance Supplies - Neither elated to Buildings	10.5	-	-	-
	Repair & Maintena to Buildings	ance Supplies - Related	1.9	-	-	-
	Other Operating S	Supplies	47.1	-	-	-
	Publications		2.4	-	-	-
	Other Resale Sup	plies	24.0	-	-	-
	Conference Regis	tration / Attendance Fees	17.5	-	-	-
	Other Education 8	Training Costs	0.2	-	-	-
	Advertising		4.7	-	-	-
	External Printing		60.4	-	-	-
	Postage & Deliver	у	36.5	-	-	-
	Awards		2.2	-	-	-
	Entertainment & P	Promotional Items	0.9	-	-	-
	Dues		8.4	-	-	-
	Books, Subscription	ons & Publications	12.7	-	-	-
	Security Services		2.4	-	-	-
	Other Miscellaneo	ous Operating	2.5		<u> </u>	-
	E	Expenditure Category Total:	1,327.7	2,517.2	1,449.2	3,966.4
Fund	Source					
Appropr	iated Funds	<del>-</del>				
AA1000	General Fund (Ap	propriated)	960.4	999.0	-	999.0
HI2000	Federal Grants Fu	ınd (Appropriated)	23.7	-	-	-
HI2025	Donations Fund (A	Appropriated)	208.9	-	-	-
HI2125	Historical Society Fund (Appropriate	Preservation/Restoration d)	17.9	-	-	-

Y 2023 Actuals	FY 2024 Expenditure Plan	FY 2025 Funding Issue	FY 2025 Total Request
116.9	-	1,449.2	1,449.2
1,327.7	999.0	1,449.2	2,448.2
-	30.0	-	30.0
-	1,488.2	-	1,488.2
-	1,518.2	-	1,518.2
1,327.7	2,517.2	1,449.2	3,966.4
-	-	-	-
0.3	-	-	-
18.4	-	-	-
0.6	-	-	-
19.4	-	-	-
0.6	-	-	-
3.0	-	-	-
15.7	-	-	-
<u>-</u>	-	-	-
19.4			-
19.4	<u> </u>		-
50.9	50.9	-	50.9
-	-	-	-
20.7	50.0		50.0
	<del></del>	<del>-</del> -	50.9 <b>50.9</b>
39.7	50.9	<u> </u>	5
1	116.9 1,327.7 1,327.7 - 0.3 18.4 0.6 19.4  0.6 3.0 15.7 - 19.4 19.4	Expenditure Plan  116.9	EY 2023 Actuals         Expenditure Plan         Funding Issue           116.9         -         1,449.2           1,327.7         999.0         1,449.2           -         30.0         -           -         1,488.2         -           -         1,518.2         -           1,327.7         2,517.2         1,449.2             0.3         -         -           18.4         -         -           0.6         -         -           19.4         -         -           19.4         -         -           19.4         -         -           19.4         -         -           19.4         -         -           19.7         50.9         -           -         -         -

Operating Schedules

Date Printed:

9/1/2023 7:14:31 AM

All dollars are presented in thousands (not FTE)

		FY 2023 Actuals	FY 2024 Expenditure Plan	FY 2025 Funding Issue	FY 2025 Total Request
Progran	m: HIA-1-0 Arizona Historical Society				
Sub Pro	ogram: HIA-1-1 Arizona Historical Society				
	propriated Funds				
HI2000	Federal Grants Fund (Non-Appropriated)	1.0	-	_	-
HI2025	Donations Fund (Non-Appropriated)	0.3	-	-	
HI2900	Permanent AZ Historical Society Revolving Fund (Non-Appropriated)	10.0	-	-	
	Non-Appropriated Funds Total:	11.3	-	-	
	Fund Source Total:	50.9	50.9	-	50.9
Perso	onal Services				
	Personal Services	1,931.9	1,420.8	<del>-</del>	1,420.8
	Expenditure Category Total:	1,931.9	1,420.8	-	1,420.8
Fund	Source				
Appropr	riated Funds				
AA1000	General Fund (Appropriated)	1,539.8	1,420.8	-	1,420.8
Non Ann	Appropriated Funds Total:	1,539.8	1,420.8		1,420.8
	propriated Funds	04.0			
H2000	Federal Grants Fund (Non-Appropriated)	21.9	-	-	
H2025	Donations Fund (Non-Appropriated)	73.9	-	-	
HI2900	Permanent AZ Historical Society Revolving Fund (Non-Appropriated)	296.3	-	-	
	Non-Appropriated Funds Total:	392.1	-	-	
	Fund Source Total:	1,931.9	1,420.8	<u> </u>	1,420.8
Emplo	oyee Related Expenditures				
	Employee Related Expenses	-	626.0	-	626.0
	FICA Taxes	141.4	-	-	
	Medical Insurance	387.0	-	-	
	Basic Life	0.3	-	-	
	Long-Term Disability (ASRS)	2.3	-	-	
	Unemployment Compensation & Other State' Taxes	0.4	-	-	
	Dental Insurance	2.9	-	-	
	Workers' Compensation	23.7	-	-	
	Arizona State Retirement System	197.5	-	-	

Agency	: Arizona Historical Society		EV 0004	EV 2005	EV 0005
		FY 2023 Actuals	FY 2024 Expenditure Plan	FY 2025 Funding Issue	FY 2025 Total Request
Progran	n: HIA-1-0 Arizona Historical Society				
Sub Pro	ogram: HIA-1-1 Arizona Historical Society				
	Alternate Retirement Contributions – Reemployed Retirees	6.4	-	-	
	Personnel Board Pro-Rata Charges	16.6	-	-	
	Information Technology Pro Rata Charge	11.0	-	-	,
	Accumulated Sick Leave Fund Charge	7.7	-	_	,
	Expenditure Category Total:	797.2	626.0	-	626.0
Fund	Source				
Appropr	iated Funds				
AA1000	General Fund (Appropriated)	656.3	626.0	-	626.0
HI2000	Federal Grants Fund (Appropriated)	8.3	-	_	
HI2025	Donations Fund (Appropriated)	24.5	-	-	
HI2900	Permanent AZ Historical Society Revolving Fund (Appropriated)	108.2	-	-	
	Appropriated Funds Total:	797.2	626.0	-	626.0
	Fund Source Total:	797.2	626.0	-	626.0
Profes	ssional & Outside Services				
	Attorney General Legal Services	0.7	-	-	-
	Temporary Agency Services	5.7	-	-	
	Other Professional & Outside Services	75.0	-	-	
	Expenditure Category Total:	81.3		-	r
Fund	Source				
Appropr	iated Funds				
<b>AA</b> 1000	General Fund (Appropriated)	3.5	-	-	-
HI2000	Federal Grants Fund (Appropriated)	3.1	-	-	
HI2025	Donations Fund (Appropriated)	42.6	-	-	
HI2125	Historical Society Preservation/Restoration Fund (Appropriated)	3.5	-	-	-
HI2900	Permanent AZ Historical Society Revolving Fund (Appropriated)	28.6			
	Appropriated Funds Total:	81.3	-	<u> </u>	
	Fund Source Total:	81.3		_	

Agency	Arizona Historical Society				
		FY 2023 Actuals	FY 2024 Expenditure Plan	FY 2025 Funding Issue	FY 2025 Total Request
Progran	m: HIA-1-0 Arizona Historical Society				
Sub Pro	ogram: HIA-1-1 Arizona Historical Society				
	Travel In-State	-	-	-	-
	Mileage - Private Vehicle	2.4	-	-	-
	Car Rental In-State	4.1	-	-	-
	Lodging	16.0	-	-	-
	Meals with Overnight Stay	4.6	-	-	-
	Meals without Overnight Stay	0.5	-	-	-
	Other Miscellaneous In- State Travel	0.4	-	-	-
	Expenditure Category Total:	27.9	-	•	-
Fund	Source				
Appropr	riated Funds				
AA1000	General Fund (Appropriated)	5.4	-	-	-
HI2025	Donations Fund (Appropriated)	12.8	-	-	_
HI2125	Historical Society Preservation/Restoration Fund (Appropriated)	0.5	-	-	-
HI2900	Permanent AZ Historical Society Revolving Fund (Appropriated)	9.4	-	-	-
	Appropriated Funds Total:	27.9	-	-	-
	Fund Source Total:	27.9	-	-	-
Travel	I Out-Of-State				
	Travel Out of State	_	-	<u>-</u>	_
	Airfare and Other Common Carrier Charges	1.5	-	-	-
	Lodging Out-of-State	2.0	-	-	-
	Meals with Overnight Stay	1.1	-	-	-
	Other Miscellaneous Out-of- State Travel	0.2	-	-	-
	Expenditure Category Total:	4.7	-	-	-
Fund	Source				
Appropr	riated Funds				
AA1000	General Fund (Appropriated)	1.8	-	-	_
HI2025	Donations Fund (Appropriated)	2.9	-	-	_
	Appropriated Funds Total:	4.7			-
	Fund Source Total:	4.7			

Agency	/: Arizona Historical Society				
		FY 2023 Actuals	FY 2024 Expenditure Plan	FY 2025 Funding Issue	FY 2025 Tota Reques
Progra	m: HIA-1-0 Arizona Historical Society				
Sub Pr	ogram: HIA-1-1 Arizona Historical Society				
	o Organizations & Individuals				
	Aid to Organizations and Individuals	_	_	_	
	Aid to Other Organizations	44.1	_	_	
	Expenditure Category Total:	44.1	-		
Fund	Source				
	riated Funds				
A1000	General Fund (Appropriated)	40.4	-	-	
112025	Donations Fund (Appropriated)	3.8	-	-	
	Appropriated Funds Total:	44.1	-	-	
	Fund Source Total:	44.1	-	-	
Other	Operating Expenditures				
	Other Operating Expenses	-	1,892.3	1,449.2	3,341.5
	Risk Management Charges to State Agencies	237.6	-	-	
	Internal Service Computer Processing, Hosting, Maintenance and Support Costs	19.0	-	-	
	Other External Computer Processing, Hosting, Maintenance and Support Costs	4.5	-	-	
	Charges Imposed Related to AFIS.	10.1	-	-	
	External Telecommunications Charges	101.4	-	-	
	Electricity	279.4	-	-	
	Sanitation Waste Disposal	8.6	-	-	
	Water	42.2	-	-	
	Gas & Fuel Oil for Buildings	32.6	-	-	
	Rental of Other Machinery & Equipment	8.7	-	-	
	Miscellaneous Rent	12.6	-	-	
	Late Charges on Overdue Payments	0.2	-	-	
	Repair & Maintenance - Buildings	80.0	-	-	
	Repair & Maintenance - Vehicles	21.9	-	-	
	Repair & Maintenance - Computer Equipment	13.9	-	-	
	Repair & Maintenance - Other Equipment	8.0	-	-	
	Repair & Maintenance - Other	157.5	-	-	

		FY 2023 Actuals	FY 2024 Expenditure Plan	FY 2025 Funding Issue	FY 2025 Total Request
Program	HIA-1-0 Arizona Historical Society				
Sub Prog	ram: HIA-1-1 Arizona Historical Society				
	Software Support, Maintenance Short-term Licensing	28.6	-	-	-
	Office Supplies	18.7	-	-	
	Computer Supplies	0.0	-	-	
	Housekeeping Supplies	7.9	-	-	-
	Repair & Maintenance Supplies - Neither Automotive Nor Related to Buildings	10.5	-	-	-
	Repair & Maintenance Supplies - Related to Buildings	1.9	-	-	
	Other Operating Supplies	47.1	-	-	
	Publications	2.4	-	-	
	Other Resale Supplies	24.0	-	-	
	Conference Registration / Attendance Fees	17.5	-	-	
	Other Education & Training Costs	0.2	-	-	
	Advertising	4.7	-	-	
	External Printing	60.4	-	-	
	Postage & Delivery	36.5	-	-	
	Awards	2.2	-	-	
	Entertainment & Promotional Items	0.9	-	-	
	Dues	8.4	-	-	
	Books, Subscriptions & Publications	12.7	-	-	
	Security Services	2.4	-	-	
	Other Miscellaneous Operating	2.5	-	-	
	Expenditure Category Total:	1,327.7	1,892.3	1,449.2	3,341.
Fund S	ource				
Appropria	ted Funds				
AA1000	General Fund (Appropriated)	960.4	374.1	-	374.
HI2000	Federal Grants Fund (Appropriated)	23.7	-	-	
HI2025	Donations Fund (Appropriated)	208.9	-	-	
	Historical Society Preservation/Restoration Fund (Appropriated)	17.9	-	-	
	Permanent AZ Historical Society Revolving Fund (Appropriated)	116.9	-	1,449.2	1,449.2
	Appropriated Funds Total:	1,327.7	374.1	1,449.2	1,823.

		FY 2023 Actuals	FY 2024 Expenditure Plan	FY 2025 Funding Issue	FY 2025 Total Request
Progran	m: HIA-1-0 Arizona Historical Society				
Sub Pro	ogram: HIA-1-1 Arizona Historical Society				
Non-App	propriated Funds				
HI2000	Federal Grants Fund (Non-Appropriated)	-	30.0	-	30.0
HI2025	Donations Fund (Non-Appropriated)	-	1,488.2	-	1,488.2
	Non-Appropriated Funds Total:	-	1,518.2	-	1,518.2
	Fund Source Total:	1,327.7	1,892.3	1,449.2	3,341.5
Non-C	Capital Equipment				
	Non-Capital Resources	-	-	-	-
	Furniture - Non-Capital Purchase	0.3	-	-	-
	Computer Equipment – Non- Capitalized Purchases	18.4	-	-	
	Other Equipment - Non- Capital Purchase	0.6	-	-	
	Expenditure Category Total:	19.4	-	-	
Fund	Source				
Appropr	riated Funds				
AA1000	General Fund (Appropriated)	0.6	-	-	
HI2000	Federal Grants Fund (Appropriated)	3.0	-	-	
HI2025	Donations Fund (Appropriated)	15.7	-	-	
HI2900	Permanent AZ Historical Society Revolving Fund (Appropriated)	-	-	-	
	Appropriated Funds Total:	19.4	-	-	,
	Fund Source Total:	19.4	-	-	
Out Du		4-			
	Operating Expenditures	ıs			
Julei					
	Other Operating Expenses	<u> </u>	65.4	<u> </u>	65.4
	Expenditure Category Total:	<u> </u>	65.4	<u> </u>	65.4
	Source				
Appropr	riated Funds				
AA1000	General Fund (Appropriated)		65.4	<u>-</u>	65.4
	Appropriated Funds Total:		65.4		65.4

Agency:		Arizona Historical Society				
			FY 2023 Actuals	FY 2024 Expenditure Plan	FY 2025 Funding Issue	FY 2025 Total Request
Program:	HIA-1-0	Arizona Historical Society				
Sub Program:	HIA-1-2	SLI Field Services and Grants				
		Fund Source Total:	-	65.4	-	65.4
Sub Program:		SLI Papago Park Museum				
Other Operat	ting Exper	nditures				
Other	Operating E	Expenses	<u>-</u>	559.5	<u> </u>	559.5
	E	Expenditure Category Total:		559.5		559.5
Fund Source	)					
Appropriated Fu	ınds					
AA1000 Gener	al Fund (Ap	ppropriated)	-	559.5	-	559.5
		Appropriated Funds Total:		559.5	-	559.5
		Fund Source Total:	-	559.5	-	559.5

Arizona motorious occioty	Agency:	Arizona Historical Society	
---------------------------	---------	----------------------------	--

Administrative Costs Summary	FY 2025	
Personal Services	-	
All Other	33.0	
Administrative Costs Total:	33.0	
Administrative Costs / Total Expenditure Ratio	Request	Admin %
FY 2025	6,013.2	0.5%

Agency: H	IA Arizona I	listorical Society				
Title:	Shuttered Venue	Operators Grant Progr	am			
AFIS Grant No:	HIA21046	CFDA:	59.075	•	Grantor:	Shuttered Venue Operators Grant Program
Periodic:	One-Time	Start Date:	7/12/20	21 I	End Date:	7/11/2022
Type of Grant:	Competitive Fund	ling If Other, Exp	olain:			
Fed. % or \$ Cap:	100	Source of M	atch:			
AFIS fund number	where the grant is	s maintained:		HI2000	A	dministrative costs
Is this American F	Recovery and Rein	vestment Act money (	Stimulus)?	No	pa	e permitted to be iid using this
ls this from 2020 f	ederal stimulus fu	nding?		Yes	te	deral money:
Description:	promoters, theati		forming arts orgar ent representative	nization ope	erators, rele	live venue operators or vant museum operators, ed significant revenue
Performance Meas	sure: MEET COS	T PARTICIPATION RE	QUIREMENTS			
FY 2022	FY 2023	FY 2024	FY 2025			
Performance Meas	0 sure Description:	0 0	0	_		
		nstallments (444,889.8 ated Expenses). This w	, ,	,		personal services and eframe.

Agency: H	IA Arizona I	listorical Soci	ety			
Title:	#N/A					
AFIS Grant No:	HIA21038	CFDA:		45.310	Grantor:	Grants to States
Periodic:		Start D	Date:	1/03/1900	End Date:	1/03/1900
Type of Grant:		If Othe	er, Explain:			
Fed. % or \$ Cap:		Source	e of Match:			
AFIS fund numbe	r where the grant is	s maintained:		HI		Iministrative costs
Is this American F	Recovery and Rein	vestment Act mo	oney (Stimulus	s)? No		e permitted to be id using this
Is this from 2020	ederal stimulus fu	nding?		No	fec	deral money:
Description:	educational resou Supported initiati	urces in a variety ves and services onomic and busir	of formats, in a address individues dess developme	ll types of libr luals' needs f	aries, for individua or education, lifelo	es to information and als of all ages. ng learning, workforce ainking skills, and digital,
Performance Mea	sure: Provide Acc	ess to Resource	s Through Oral	History		
FY 2022	FY 2023	FY 2024	FY 202	5		
Performance Mea	0 sure Description:	0	0	0		
	ccess to resources t d making oral histor			recordings of	historical informat	ion, holding public

Agency: HI	A Arizo	ona Historical S	ociety				
Title:	Promotion of	of the Humanities F	Federal/State P	artnership			
AFIS Grant No:	HIA22008	CF	DA:	45.129		Grantor:	Promotion of the Humanities Federal/ State Partnership
Periodic:		Sta	art Date:	1/03/19	00	End Date:	1/03/1900
Type of Grant: Fed. % or \$ Cap:	Pass-Throu	•	Other, Explain urce of Match				
AFIS fund number	where the gi	ant is maintained	l:		HI2000		dministrative costs
ls this American R	ecovery and	Reinvestment Ac	t money (Stim	ıulus)?	No		re permitted to be aid using this
ls this from 2020 fe	ederal stimul	us funding?			No		deral money:
Description:	councils in e Mariana Isla and grant p individuals.	each of the fifty sta	tes, the District American Samo onprofit organi ns of 20 U.S.C	t of Columbia oa. The huma zations, insti . 956(f)(8), c	a, Puerto anities co tutions, a	Rico, the U.S uncils conduc nd groups, ar	
Performance Meas	<b>ure:</b> Nation	al History Day Anr	nual Events and	d Awards			
FY 2022	FY 20	23 FY 202	24 FY	2025			
Performance Meas	0 ure Descript	0 ion:	0	0	_		
Hosting an Day Comp		History Day Event	s Statewide, pr	oviding awa	rds to stu	dents particip	ating in National History

HIA **Arizona Historical Society** Agency: Title: Promotion of the Humanities Federal/State Partnership HIA22009 **AFIS Grant No:** CFDA: Promotion of the 45.129 **Grantor:** Humanities Federal/ State Partnership Periodic: Start Date: 1/03/1900 **End Date:** 1/03/1900 Type of Grant: Pass-Through Funding If Other, Explain: Closed FY23 Fed. % or \$ Cap: **Source of Match:** AFIS fund number where the grant is maintained: HI2000 **Administrative costs** are permitted to be Is this American Recovery and Reinvestment Act money (Stimulus)? No paid using this federal money: Is this from 2020 federal stimulus funding? Yes To promote local, statewide, and regional humanities programming through annual grants to humanities **Description:** councils in each of the fifty states, the District of Columbia, Puerto Rico, the U.S. Virgin Islands, Northern Mariana Islands, Guam, and American Samoa. The humanities councils conduct humanities projects and grant programs for local nonprofit organizations, institutions, and groups, and occasionally for individuals. Under the provisions of 20 U.S.C. 956(f)(8), only one entity in each state may receive assistance from NEH as the state humanities council. Website and Marketing Development **Performance Measure: FY 2022** FY 2023 FY 2024 FY 2025 0 0 0 **Performance Measure Description:** Develop new web design for Az Historical Society.

Date Printed: 9/1/23 7:16:28 AM Federal Funds PM Detail

Increase AHS's public recognition.

Agency: H	IA Arizona Histor	ical Society			
Title:	Promotion of the Human	nities Federal/State	Partnership		
<b>AFIS Grant No:</b>	HIA21022	CFDA:	45.129	Granto	r: Promotion of the Humanities Federal/ State Partnership
Periodic:		Start Date:	1/03/1900	End Da	ate: 1/03/1900
Type of Grant:	Pass-Through Funding	If Other, Explai	n:		
Fed. % or \$ Cap:		Source of Matc	h:		
AFIS fund number	where the grant is main	tained:		HI2000	Administrative costs
Is this American F	Recovery and Reinvestme	ent Act money (Sti	mulus)?	No	are permitted to be paid using this
Is this from 2020 f	ederal stimulus funding	?		No	federal money:
Description:	councils in each of the f	ifty states, the Distri , and American Sam local nonprofit orgal rovisions of 20 U.S.	ct of Columbia, noa. The human nizations, institu C. 956(f)(8), onl	Puerto Rico, the ities councils co tions, and group	
Performance Meas	sure: Buffalo Soldiers V	rtual Reality Project	t		
FY 2022	FY 2023	FY 2024 F	Y 2025		
Performance Meas	0 0 sure Description:	0	0		
Working w Army.	rith University students to	create a virtual realit	ty program show	casing the Buffa	alo Soldiers of the U.S.

**Agency:** HIA Arizona Historical Society

Grant Title: IMLS American Rescue Plan Grant Program

**AFIS Grant #:** HIA22010 **CFDA:** 45.312

	FY 2023 Actual	FY 2024 Estimate	FY 2025 Estimate
FTE Positions	-	-	-
Beginning Balance	-	(30.2)	(45.6)
Revenues			
New Federal Revenue	-	-	-
Pass Through Funds (From Other State Agencies)	-	-	-
Transfers and Other Funds (In)	-	-	-
Total Revenue	-	-	-
Expenditures			
Personal Services	-	-	-
Employee Related Expenses	-	-	-
Professional and Outside Services	-	-	-
Travel In-State	-	-	-
Travel Out-of-State	-	-	-
Food	-	-	-
Pass Through Funds (To Other State Agencies)	-	-	-
Pass Through Funds (To Non-State Agencies)	-	-	-
Aid to Individuals	-	-	-
Other Operating Expenses	30.2	15.4	-
Land Acquisition and Capital Projects	-	-	-
Capital and Non Capital Equipment	-	-	-
Cost Allocation / Indirect Costs	-	-	-
Transfers and Refunds (Out)	-	-	-
Total Expenditures	30.2	15.4	-
Ending Balance	(30.2)	(45.6)	(45.6)

Agency: HIA Arizona Historical Society

**Grant Title:** Shuttered Venue Operators Grant Program

**AFIS Grant #:** HIA21046 **CFDA:** 59.075

	FY 2023 Actual	FY 2024 Estimate	FY 2025 Estimate
FTE Positions	-	-	-
Beginning Balance	-	-	-
Revenues			
New Federal Revenue	-	-	-
Pass Through Funds (From Other State Agencies)	-	-	-
Transfers and Other Funds (In)	-	-	-
Total Revenue	-	-	-
Expenditures			
Personal Services	-	-	-
Employee Related Expenses	-	-	-
Professional and Outside Services	-	-	-
Travel In-State	-	-	-
Travel Out-of-State	-	-	-
Food	-	-	-
Pass Through Funds (To Other State Agencies)	-	-	-
Pass Through Funds (To Non-State Agencies)	-	-	-
Aid to Individuals	-	-	-
Other Operating Expenses	-	-	-
Land Acquisition and Capital Projects	-	-	-
Capital and Non Capital Equipment	-	-	-
Cost Allocation / Indirect Costs	-	-	-
Transfers and Refunds (Out)	-	-	-
Total Expenditures	-	-	-
Ending Balance	-	-	-

Agency: HIA Arizona Historical Society

**Grant Title:** #N/A

**AFIS Grant #:** HIA21038 **CFDA:** 45.310

	FY 2023 Actual	FY 2024 Estimate	FY 2025 Estimate
FTE Positions	-	-	-
Beginning Balance	-	(0.7)	(1.7)
Revenues			
New Federal Revenue	-	-	-
Pass Through Funds (From Other State Agencies)	-	-	-
Transfers and Other Funds (In)	-	-	-
Total Revenue	-	-	-
Expenditures			
Personal Services	-	-	-
Employee Related Expenses	-	-	-
Professional and Outside Services	-	-	-
Travel In-State	-	-	-
Travel Out-of-State	-	-	-
Food	-	-	-
Pass Through Funds (To Other State Agencies)	-	-	-
Pass Through Funds (To Non-State Agencies)	-	-	-
Aid to Individuals	-	-	-
Other Operating Expenses	0.7	1.0	-
Land Acquisition and Capital Projects	-	-	-
Capital and Non Capital Equipment	-	-	-
Cost Allocation / Indirect Costs	-	-	-
Transfers and Refunds (Out)	-	-	-
Total Expenditures	0.7	1.0	-
Ending Balance	(0.7)	(1.7)	(1.7)

Agency: HIA Arizona Historical Society

**Grant Title:** Promotion of the Humanities Federal/State Partnership

**AFIS Grant #:** HIA22008 **CFDA:** 45.129

	FY 2023 Actual	FY 2024 Estimate	FY 2025 Estimate
FTE Positions	-	-	-
Beginning Balance	-	-	-
Revenues			
New Federal Revenue	-	-	-
Pass Through Funds (From Other State Agencies)	-	-	-
Transfers and Other Funds (In)	-	-	-
Total Revenue	-	-	-
Expenditures			
Personal Services	-	-	-
Employee Related Expenses	-	-	-
Professional and Outside Services	-	-	-
Travel In-State	-	-	-
Travel Out-of-State	-	-	-
Food	-	-	-
Pass Through Funds (To Other State Agencies)	-	-	-
Pass Through Funds (To Non-State Agencies)	-	-	-
Aid to Individuals	-	-	-
Other Operating Expenses	-	-	-
Land Acquisition and Capital Projects	-	-	-
Capital and Non Capital Equipment	-	-	-
Cost Allocation / Indirect Costs	-	-	-
Transfers and Refunds (Out)	-	-	-
Total Expenditures	-	-	-
Ending Balance	-	-	-

Agency: HIA Arizona Historical Society

**Grant Title:** Promotion of the Humanities Federal/State Partnership

**AFIS Grant #:** HIA22009 **CFDA:** 45.129

	FY 2023 Actual	FY 2024 Estimate	FY 2025 Estimate
FTE Positions	-	-	-
Beginning Balance	-	(13.8)	(13.8)
Revenues			
New Federal Revenue	-	-	-
Pass Through Funds (From Other State Agencies)	-	-	-
Transfers and Other Funds (In)	-	-	-
Total Revenue	-	-	-
Expenditures			
Personal Services	-	-	-
Employee Related Expenses	-	-	-
Professional and Outside Services	-	-	-
Travel In-State	-	-	-
Travel Out-of-State	-	-	-
Food	-	-	-
Pass Through Funds (To Other State Agencies)	-	-	-
Pass Through Funds (To Non-State Agencies)	-	-	-
Aid to Individuals	-	-	-
Other Operating Expenses	13.8	-	-
Land Acquisition and Capital Projects	-	-	-
Capital and Non Capital Equipment	-	-	-
Cost Allocation / Indirect Costs	-	-	-
Transfers and Refunds (Out)	-	-	-
Total Expenditures	13.8	-	-
Ending Balance	(13.8)	(13.8)	(13.8)

Agency: HIA Arizona Historical Society

**Grant Title:** Promotion of the Humanities Federal/State Partnership

**AFIS Grant #:** HIA21022 **CFDA:** 45.129

	FY 2023 Actual	FY 2024 Estimate	FY 2025 Estimate
FTE Positions	-	-	-
Beginning Balance	-	(6.2)	(6.2)
Revenues			
New Federal Revenue	-	-	-
Pass Through Funds (From Other State Agencies)	-	-	-
Transfers and Other Funds (In)	-	-	-
Total Revenue	-	-	-
Expenditures			
Personal Services	-	-	-
Employee Related Expenses	-	-	-
Professional and Outside Services	-	-	-
Travel In-State	-	-	-
Travel Out-of-State	-	-	-
Food	-	-	-
Pass Through Funds (To Other State Agencies)	-	-	-
Pass Through Funds (To Non-State Agencies)	-	-	-
Aid to Individuals	-	-	-
Other Operating Expenses	6.2	-	-
Land Acquisition and Capital Projects	-	-	-
Capital and Non Capital Equipment	-	-	-
Cost Allocation / Indirect Costs	-	-	-
Transfers and Refunds (Out)	-	-	-
Total Expenditures	6.2	-	-
Ending Balance	(6.2)	(6.2)	(6.2)

## Federal Funds Sources & Uses Summary of all Federal Funds Grants

Agency: HIA Arizona Historical Society

	FY 2023 Actual	FY 2024 Estimate	FY 2025 Estimate
FTE Positions	-	-	-
Beginning Balance	-	(50.9)	(67.3)
Revenues			
New Federal Revenue	-	-	-
Pass Through Funds (From Other State Agencies)	-	-	-
Transfers and Other Funds (In)	-	-	-
Total Revenue	-	-	-
Expenditures			
Personal Services	-	-	-
Employee Related Expenses	-	-	-
Professional and Outside Services	-	-	-
Travel In-State	-	-	-
Travel Out-of-State	-	-	-
Food	-	-	-
Pass Through Funds (To Other State Agencies)	-	-	-
Pass Through Funds (To Non-State Agencies)	-	-	-
Aid to Individuals	-	-	-
Other Operating Expenses	50.9	16.4	-
Land Acquisition and Capital Projects	-	-	-
Capital and Non Capital Equipment	-	-	-
Cost Allocation / Indirect Costs	-	-	-
Transfers and Refunds (Out)	-	-	-
Total Expenditures	50.9	16.4	-
Ending Balance	(50.9)	(67.3)	(67.3)

## **Listing of All Federal Funds by Grant**

Agency: H	IA Arizona Histori	cal Society					
Title:	itle: Shuttered Venue Operators Grant Program						
AFIS Grant No:	HIA21046	CFDA:	59.075		Grantor:	Shuttered Venue Operators Grant Program	
Periodic:	One-Time	Start Date:	7/12/202	21	End Date	: 7/11/2022	
Type of Grant:	Competitive Funding	If Other, Explain:					
Fed. % or \$ Cap:	100	Source of Match:					
AFIS fund number	where the grant is mainta	ained:		HI2000	l	Administrative costs	
Is this American R	ecovery and Reinvestmer	nt Act money (Stimulu	ıs)?	No		are permitted to be paid using this	
Is this from 2020 fe	ederal stimulus funding?			Yes		federal money:	
<b>Description:</b> The SVOG Program provides funds to support the ongoing operations of eligible live venue operators or promoters, theatrical producers, live performing arts organization operators, relevant museum operators, motion picture theater operators, and talent representatives who have experienced significant revenue losses due to the effects of the COVID-19 pandemic.							
Title:	#N/A						
AFIS Grant No:	HIA21038	CFDA:	45.310		Grantor:	Grants to States	
Periodic:		Start Date:	1/03/190	00	End Date	1/03/1900	
Type of Grant:		If Other, Explain:					
Fed. % or \$ Cap:		Source of Match:					
AFIS fund number	where the grant is mainta	ained:		HI2000	1	Administrative costs	
Is this American Recovery and Reinvestment Act money (Stimulus)?			ıs)?	No		are permitted to be paid using this	
Is this from 2020 federal stimulus funding?				No federal money:		federal money:	
Description:  The Grants to States program supports efforts across the nation to provide access to information and educational resources in a variety of formats, in all types of libraries, for individuals of all ages. Supported initiatives and services address individuals' needs for education, lifelong learning, workforce development, economic and business development, health information, critical thinking skills, and digital, financial, and other types of literacies.							

# **Listing of All Federal Funds by Grant**

Agency: H	IIA Arizona Histori	cal Society						
Title:	itle: Promotion of the Humanities Federal/State Partnership							
AFIS Grant No:	HIA22008	CFDA:	45.129		Grantor:		Promotion of the Humanities Federal/ State Partnership	
Periodic:		Start Date:	1/03/190	00	End Date	<b>):</b>	1/03/1900	
Type of Grant:	Pass-Through Funding	If Other, Explain:	≣xplain:					
Fed. % or \$ Cap:		Source of Match:						
AFIS fund number	where the grant is mainta	ained:		HI2000		Administrative costs		
Is this American R	ecovery and Reinvestme	nt Act money (Stimul	us)?	No		paid	permitted to be d using this	
Is this from 2020 f	ederal stimulus funding?			No		fede	ral money:	
Title:	councils in each of the fifty states, the District of Columbia, Puerto Rico, the U.S. Virgin Islands, Northern Mariana Islands, Guam, and American Samoa. The humanities councils conduct humanities projects and grant programs for local nonprofit organizations, institutions, and groups, and occasionally for individuals. Under the provisions of 20 U.S.C. 956(f)(8), only one entity in each state may receive assistance from NEH as the state humanities council.  Promotion of the Humanities Federal/State Partnership							
AFIS Grant No:	HIA22009	CFDA:	45.129 <b>Grantor:</b> Promotion of th Humanities Fed				Promotion of the Humanities Federal/ State Partnership	
Periodic:		Start Date:	1/03/190	00	End Date	<b>)</b> :	1/03/1900	
Type of Grant:	Pass-Through Funding	If Other, Explain:	Closed	FY23				
Fed. % or \$ Cap:		Source of Match:						
AFIS fund number	where the grant is mainta	ained:		HI2000			inistrative costs	
Is this American Recovery and Reinvestment Act money (Stimulus)?				No	are permitted to be paid using this		using this	
Is this from 2020 federal stimulus funding?  Yes  federal money:					ral money:			
Description:  To promote local, statewide, and regional humanities programming through annual grants to humanities councils in each of the fifty states, the District of Columbia, Puerto Rico, the U.S. Virgin Islands, Northern Mariana Islands, Guam, and American Samoa. The humanities councils conduct humanities projects and grant programs for local nonprofit organizations, institutions, and groups, and occasionally for individuals. Under the provisions of 20 U.S.C. 956(f)(8), only one entity in each state may receive assistance from NEH as the state humanities council.								

# **Listing of All Federal Funds by Grant**

Agency: I	HIA Arizona Histori	ical Society					
Title:	Promotion of the Humanities Federal/State Partnership						
AFIS Grant No:	HIA21022	CFDA:	45.129		Grantor:	Promotion of the Humanities Federal/ State Partnership	
Periodic:		Start Date:	1/03/190	00	End Date:	1/03/1900	
Type of Grant:	Pass-Through Funding	If Other, Explain:					
Fed. % or \$ Cap:		Source of Match:					
AFIS fund number where the grant is maintained: HI2000 Administrative costs							
Is this American Recovery and Reinvestment Act money (Stimulus			ulus)?			re permitted to be aid using this	
Is this from 2020 federal stimulus funding?				No federal money		ederal money:	
Description:		ty states, the District and American Samoa ocal nonprofit organiz ovisions of 20 U.S.C.	of Columbia a. The huma ations, instit 956(f)(8), or	, Puerto F nities cou utions, an	Rico, the U.S incils conducted ad groups, ar	nd occasionally for	

### State of Arizona Federal Funds Statement

### **Transmittal Statement**

### Arizona Historical Society

### Governor Hobbs:

This and the accompanying schedules constitute the Statement of Federal Funds for this agency for Fiscal Year 2025.

To the best of my knowledge all statements and explanations submitted are true and correct.

Grant Name	FY 2023 Expenditures	FY 2024 Expenditures	FY 2025 Expenditures
IMLS American Rescue Plan Grant Program	30.2	15.4	0
#N/A	0.71	1	0
Promotion of the Humanities Federal/State Partnership	19.97	0	0
Shuttered Venue Operators Grant Program	0	0	0

### **Agency Summary**

### Arizona Historical Society

Dr. David Breeckner, Executive Director

Phone: 4803875366 A.R.S. § 41-821(A)

#### Mission:

To connect people through the power of Arizona's history.

#### **Description:**

The Arizona Historical Society is a member- and government-supported nonprofit State agency. It is governed by a Governor-appointed board consisting of one representative of each county, one representative of each of five historical organizations, and five appointees at large.

Museums and historic properties are located in Flagstaff, Tempe, Tucson, Yuma, Douglas, and Pine-Strawberry. The Society maintains an extensive library and archival collections used by a diverse audience, and it produces the Journal of Arizona History and various historical books. The Society certifies and supports 73 local historical societies in preserving and disseminating Arizona history. The Society also supports other board-approved community activities.

### **Agency Summary: (\$ Thousands)**

Program	FY 2023 Actual	FY 2024 Estimate	FY 2025 Estimate
<ul><li>Arizona Historical Society</li></ul>	4,234.3	4,564.0	6,013.2
Agency Total:	4,234.3	4,564.0	6,013.2
Funding:			
	FY 2023 Actual	FY 2024 Estimate	FY 2025 Estimate
General Fund	3,208.1	3,045.8	3,045.8
Other Appropriated Funds	634.0	-	1,449.2
Other Non-Appropriated Funds	392.1	1,518.2	1,518.2
Total Funding	4,234.3	4,564.0	6,013.2
FTE Positions	50.9	50.9	50.9

### **5 Year Plan**

### **Description:**

#### **Resource Assumptions**

	FY 2026 Estimate	FY 2027 Estimate	FY 2028 Estimate
Full-Time Equivalent Positions	55.0	56.0	56.0
General Fund	-	-	-
Other Appropriated Funds	4,663,920.0	4,768,397.0	4,768,397.0
Non-Appropriated Funds	1,531,998.0	1,656,957.0	1,791,913.0
Federal Funds	30,000.0	30,000.0	30,000.0

♦ Goal 1 Make AHS the most trusted authority on Arizona history.

Performance Mo	easures -	FY 2022 Actual	FY 2023 Estimate	FY 2023 Actual	FY 2024 Estimate	FY 2025 Estimate
Number of muse	eum visitors and researchers	0	18,500	4,172	4,500	5,000
Number of volun	nteer hours	0	2,650	1,063	3,000	3,500
Public program a	attendance	0	10,000	10,000	10,000	15,000
website and soc followers analyti	ial media users, reach and cs	0	26,268	409,374	400,000	450,000
Goal 2 Enh	ance AHS' capacity to collect, preservory.	ve, interpret, ar	nd disseminate	Arizona's		
Performance Me	easures	FY 2022 Actual	FY 2023 Estimate	FY 2023 Actual	FY 2024 Estimate	FY 2025 Estimate
increase earned	various incomes	0	1,145,000	185,091	200,000	200,000
Goal 3 Dev	elop experiences that are meaningful	and relevant to	o today's audie	ences.		
Performance Mo	easures	FY 2022 Actual	FY 2023 Estimate	FY 2023 Actual	FY 2024 Estimate	FY 2025 Estimate
improve collection	ons accessibility	0	139,495	1,285,000	1,285,000	1,285,000
Number of Jourr downloads.	nal of Arizona History	0	37,569	40,128	41,000	42,000
Goal 4 Esta	ablish AHS as a strong, recognizable t	brand.				
Performance Mo	easures	FY 2022 Actual	FY 2023 Estimate	FY 2023 Actual	FY 2024 Estimate	FY 2025 Estimate
improve quality	of collections	0	200	60	60	60
	ance financial resources to advance Arainability and growth.	AHS' mission a	nd ensure long	g-term		
		=1/ 0000	FY 2023	FY 2023	FY 2024	FY 2025
Performance Me	easures	FY 2022 Actual	Estimate	Actual	Estimate	Estimate

9/1/23 7:18:57 AM

## **Agency 5 Year Plan**

## **HIA Arizona Historical Society**

**Description:** 

## **Resource Assumptions**

	FY 2026 Estimate	FY 2027 Estimate	FY 2028 Estimate
Full-Time Equivalent Positions	55.0	56.0	56.0
General Fund	-	-	-
Other Appropriated Funds	4,663,920.0	4,768,397.0	4,768,397.0
Non-Appropriated Funds	1,531,998.0	1,656,957.0	1,791,913.0
Federal Funds	30,000.0	30,000.0	30,000.0